FIL Life Insurance Limited

Solvency and Financial Condition Report

As at 31 December 2021



FIL Life Insurance Limited

Contents

Intro	oduction	4
	About this Document	
	Regulatory Context	
	Report Structure and Content	
	Basis of Preparation	
Sum	nmary	6
	Business and Performance	6
	System of Governance	6
	Risk Profile	7
	Valuation for Solvency Purposes	
	Capital Management	
Α.	Business and Performance	
	A.1. Business	
	A.2. Underwriting Performance	
	A.3. Investment Performance	
	A.4. Performance of Other Activities	
	A.5. Any Other Information	
В.	System of Governance	15
	B.1. General Information on the System of Governance	
	B.2. Fit and Proper Requirements	
	B.3. Risk Management System, including the ORSA	
	B.4. Internal Control System	
	B.5. Internal Audit Function	
	B.6. Outsourcing	
	B.7. Any Other Information	
С.	Risk Profile	
	Overview	
	C.1. Underwriting Risk	
	C.2. Market Risk	
	C.3. Credit Risk	
	C.4. Liquidity Risk	
	C.5. Operational Risk	
	C.6. Other Material Risks	
	C.7. Any Other Information	
D.	Valuation for Solvency Purposes	
	D.1. Assets	
	D.2. Technical Provisions	
	D.3. Other Liabilities	
	D.4. Any Other Information	
Е.	Capital Management	
	E.1. Own Funds	
	E.2. Solvency Capital Requirement and Minimum Capital Requirement	
	E.3. Use of the Duration-Based Equity Risk Sub-Module in the Calculation of the SCR	
	E.4. Differences between the Standard Formula and any Internal Model used	
	E.5. Non-Compliance with the MCR and SCR	
	E.6. Any Other Information	
	endix 1 - Directors' Statement	
	pendix 2 - Auditors' Opinion	
Appe	pendix 3 - Quantitative Reporting Templates (all figures in £000)	
	S.02.01.02: Balance Sheet	
	S.05.01.02 - Premiums, Claims and Expenses by Line of Business	
	S.05.02.02 - Premiums, Claims and Expenses by Country	

pendix 4 - Glossary of Abbreviations	65
S28.01.01 - Minimum Capital Requirement - Only Life or Non-Life Insurance or Reinsurance Activity	64
S25.01.21 - Solvency Capital Requirement for Undertakings on Standard Formula	63
S.23.01.01 - Own Funds	61
S.12.01.02 - Life and Health SLT Technical Provisions	60

Introduction

About this Document

This Solvency and Financial Condition Report (SFCR) is intended to provide essential information about the solvency and financial position of FIL Life Insurance Limited (referred to hereafter as "FIL Life" or "the Company") as at 31 December 2021. The report is produced annually and made publicly available on the Fidelity International website:

https://retirement.fidelity.co.uk/aboutus/regulators-and-regulatory-disclosures/

The Company's financial year was changed from 30 June to 31 December, effective 31 December 2020. The comparatives for 2020 therefore only cover a 6 month period.

The report has been reviewed and approved by the Directors of the Company, prior to publication deadline of 8 April 2022.

Regulatory Context

The requirement for an annual SFCR arises under Solvency II regulation. The Solvency II framework came into effect on 1 January 2016 and established a new set of capital requirements, risk management and disclosure standards across the European Union (EU). Although the United Kingdom (UK) left the EU on 31 January 2020, it is still subject to the Solvency II regulation. The Company must therefore continue to comply with this regime which aims to reduce the likelihood of an insurer failing and seeks to provide policyholders with increased protection.

This SFCR is made in accordance with the Prudential Regulation Authority's (PRA) Rulebook, 'Solvency II Firms: Reporting Instrument 2015 (PRA 2015/23)', which incorporates the requirements set out in Article 51, paragraph 1 of the Directive 2009/138/EC, the PRA Supervisory Statement (SS11/16) on 'Solvency II: External audit of, and responsibilities of the governing body in relation to, the public disclosure requirement' and all applicable EU Regulations adopted in accordance with this Directive, collectively the "Solvency II Regulations". It also considers the European Insurance and Occupational Pensions Authority's (EIOPA) Guidelines on reporting and public disclosure and its Supervisory Statement on the Solvency and Financial Condition Report.

Report Structure and Content

The structure and content of this report is prescribed by the Solvency II Regulations.

Section A provides details on the Company's business and performance, including details of current year performance.

Section B provides a description of the governance structure, policies and procedures.

Section C provides an overview of the material risks to which FIL Life is exposed and how these are monitored and managed.

Section D provides information on the valuation of FIL Life's assets and liabilities under the Solvency II Regulations.

Section E provides details on the capital management of FIL Life under the Solvency II Regulations, including details of the Solvency Capital Requirement (SCR) and Minimum Capital Requirement (MCR).

Appendix 1 provides a statement by the Directors.

Appendix 2 provides the Independent Auditors' Report.

Appendix 3 provides the Quantitative Reporting Templates (QRTs) as at 31 December 2021.

Appendix 4 provides a glossary of terms and abbreviations.

Basis of Preparation

FIL Life does not use an internal model and therefore, internal model comparisons are not applicable.

FIL Life does not use the volatility adjustment, matching adjustment or transitional measures.

The PRA granted the Company a waiver on submitting quarterly Solvency II returns for

quarter 1,3 & 4 and a reduced submission for quarter 2. This is a standard direction and came into force on 17 December 2021 in Direction number 00004124. FIL Life has not received, nor applied for, any other waivers not to disclose any information as required by the regulations.

Business and Performance

FIL Life is a regulated life insurance provider based in the UK. FIL Life is authorised by the PRA and regulated by both the Financial Conduct Authority (FCA) and the PRA.

FIL Life is a subsidiary of FIL Ltd, a company registered in Bermuda. It is part of the international FIL Ltd Group of companies, referred to hereafter as the "FIL Group".

The Company provides unit-linked pension products which enable members of company pension schemes in the UK to save for their retirement. Investments are made into life funds, which invest in underlying funds managed by the wider FIL Group and other selected fund managers and insurers. There is also a small annuity legacy book of business.

FIL Pensions Management (FPM), another FIL Group company, provides administration services to FIL Life. Annuity reinsurance and administration is outsourced to Hannover Rück SE.

FIL Life's business strategy does not involve the acceptance of material insurance risk and, therefore, information relating to underwriting performance is not available.

Investment performance has no material direct impact on the Company, except for a small amount of seed capital placed into funds. Investment risks on underlying holdings are borne by policyholders. Investment performance only impacts the Company indirectly through management charges on Assets under Administration (AUA). These charges due to FIL Life are based on a percentage of the AUA.

The time horizon for business planning is 5 years. The Company's strategy is to continue to grow the business through organic growth and the acquisition of new clients.

In response to the COVID-19 pandemic, FIL Life and the wider FIL Group invoked and leveraged comprehensive Business Continuity Planning arrangements, locally and globally across all business functions. Client Servicing across business areas has continued to function as normal despite the disruption and increased volume of client queries and transactions during the crisis.

With the recent invasion of Ukraine by Russia, FIL Life has reviewed all Funds offered to its Clients. A single Fund has been identified and the Company has taken steps to withdraw the Fund to ensure no new investments can be made. Existing holdings will remain allowing members to redeem their investments in the Fund.

Summary Table 1: Results comparison of six months to 31 December 2020 versus 12 months to 31 December 2021.

Results	31 Dec 2021	31 Dec 2020
Profit after Taxation	£2.9m	£1.3m
Shares in Issue	£12m	£12m
Dividend	Nil	Nil
Assets under Administration	£42.1bn	£36.8bn
Total Schemes	430	424
New Schemes	21	13
Total Members	617,354	594,733
Fee Income	£67.3m	£29.6m
Administrative Expenses	£63.9m	£27.4m
Regulatory Expenses	£958k	£554k
Audit Expenses	£249k	£113k
Actuarial Fees	£172k	£103k

Other than those items noted under A.1.7, there are no significant matters with a material impact on the solvency and financial condition of the Company.

Further details on the business and performance of FIL Life can be found in Section A.

System of Governance

The FIL Life Board of Directors (the Board) has ultimate responsibility for the Company's strategy and business activities. It is supported by management groups and committees to run the business day-to-day and oversee performance.

FIL Life has been registered as part of the Senior Managers and Certification Regime (SMCR), since December 2018. All allocated senior management functions have Statements of Responsibility (SoR), and map to the firm's Management Responsibilities Map submitted to the FCA. These SoRs clearly define the roles of each Senior Management function to ensure that all members are clear on their areas of accountability.

The Board is responsible for ensuring that an effective governance structure, risk management and general control environment are in place for FIL Life. It is supported by key oversight functions such as Risk, Compliance, Internal Audit and the Actuarial function. Matters relating to Audit are overseen by a dedicated Audit Committee.

The Company has adopted the FIL Group's FIT Assessment Policy and Framework (FIT Policy) as its own FIT Policy to ensure all senior managers, non-executive directors and key function holders have the necessary authority, resources and operational independence to carry out their tasks.

FIL Life's risk management system encompasses key elements including the Risk Appetite Statement, Risk Taxonomy, Risk and Control Self-Assessments (RCSAs), Key Risk Indicators (KRIs), Risk Reporting and the Own Risk and Solvency Assessment (ORSA), which is integrated into the Company's structure and decision-making.

The Company uses a "three lines of defence" internal control system which is designed to support the risk management framework.

The Chief Risk Officer is responsible for the performance of the ORSA process. The Board takes an active role in its production, in line with the Company's ORSA Policy and process. ORSA results are used by the Board to inform strategic decisions. The Company has undertaken a full ORSA for the year ended on 31 December 2021, and will report its findings to the PRA no later than 30 June 2022.

FIL Life's system of governance is supported by an External Outsourcing and Supplier Management Policy and an Intragroup Material Outsourcing Policy (IMOA). These policies outline the delegation and outsourcing arrangements within the Company. The Company outsources the Actuarial function to Milliman LLP and operational activities to other companies within the FIL Group, predominantly to FPM which is regulated by the FCA. Administration for the small annuity legacy book is provided by Hannover Rück SE. The Company also works with PTL UK in respect of the Independence Governance Committee and the Fidelity Master Trust. Details of these arrangements are provided in B.6.

The Company's Sustainable Investing Policy has committed its FutureWise default fund to net zero carbon emissions by 2050, and halving carbon emissions in FutureWise by 2030. FIL Life has also made progress in developing tools to enable its trust-based clients' access to a Stewardship Dashboard and their members access to a Voting and Engagement tool.

FIL Life has also assessed and implemented changes to its policies; namely its Risk Management policy, and where applicable in relation to Capital Management, Liquidity and Credit policies reflecting the financial risks associated with climate change.

With the continuation of the COVID-19 crisis during 2021 the Company's Board meetings and normal governance forums continued to operate as scheduled, with sessions held remotely over video and conference calls. All regulatory reporting requirements have been met in full despite the business disruption.

There have been no material changes to the system of governance over the reporting period.

Further details on the system of governance of the Company can be found in Section B.

Risk Profile

FIL Life adopts a low risk strategy. Where a high risk exists or a risk exceeds appetite, the Company will seek to reduce this risk. The Company has a robust process for identifying and managing its risks. Risks are managed and monitored to a risk appetite defined in the Risk Appetite Statement which is approved by the Board on an annual basis.

FIL Life undertakes an ORSA at least annually to determine the capital required to meet the Company's strategic objectives based on its risk profile. The ORSA covers all material risks to which the Company is exposed, is forward looking and proportionate to the size and complexity of the business.

The Company has identified its material risks, which largely relate to counterparty exposures and risks to its clients and reputation from FPM's service provision. FIL Life also assumes a level of liquidity risk during large scheme transitions and transfers out. There has been no material change to the risk profile during the reporting period.

FIL Life does not have material exposure to underwriting, operational and market risk as the Company is protected both through an Insurance Agency & Services Agreement (IASA) with FPM, and because the majority of policyholder liabilities are unit-linked and do not offer life assurance benefits beyond a return on the value of investments.

The Board oversees the performance of FPM. It monitors FPM's financial position and its ability to withstand severe scenarios as considered in its own capital assessment as part of the FIL Holdings (UK) Ltd ICAAP (Internal Capital Adequacy Assessment Process).

There continues to be no material change to FIL Life's risk profile as a result of the COVID-19 pandemic. The Company does, however, recognise the likelihood of emerging risks and vulnerabilities arising from any further intensification in future, as well as longer-term risks arising from the wider economic impact.

The FIL Group is monitoring the war in Ukraine and the resultant humanitarian and economic impact. The Company has no direct exposures, but is keeping the situation under review as it develops.

Further details on the risk profile of the Company can be found in Section C.

Valuation for Solvency Purposes

FIL Life's assets are primarily those held to back the unit-linked liabilities, with the surplus held as cash or similarly liquid investments. The value of these assets is stated at either market value or the expected realisable value. There are no material differences between the basis, methods and assumptions used for the valuation of assets for solvency purposes and those used in the financial statements.

The main components of the Company's liabilities are the Technical Provisions. The Technical Provisions are made up of:

- the Unit Liability
- the Best Estimate Liability (BEL)
- the Risk Margin (RM)

The methodology employed is proportionate to the nature, scale and complexity of the risks accepted by the business.

The Solvency position has remained stable for FIL Life. Market movements, although volatile, have been less severe than the 40% market shock stress test scenario considered within the Company's ORSA.

Further details on the valuation for solvency purposes of the Company can be found in Section D.

Capital Management

The Company is regulated by the PRA to carry out contracts of insurance and is required to maintain adequate financial resources. It must be able to demonstrate that its available capital exceeds the capital requirement at all times.

FIL Life has adequate capital to meet its capital requirements under Solvency II. As at 31 December 2021 there are no plans to issue, repay or otherwise change the Company's capital management position.

The Company's capital position and solvency capital ratio are shown in the following table.

Summary Table 2: Capital Position and Solvency Ratio

Own Funds, SCR, MCR & Coverage Ratio	31 Dec 2021 £'m	31 Dec 2020 £'m
Solvency Capital Requirement	£25.3m	24.2
Minimum Capital Requirement	£11.4m	10.9
Eligible Own Funds	£62.1m	58.7
Ratio of Eligible Own	246.0%	242.6%

Funds to SCR		
Ratio of Eligible Own	546.0%	539.0%
Funds to MCR		

The solvency capital requirement calculated in accordance with regulations exceeds the minimum capital requirement of £11.4m. All Own Funds are considered as Tier 1 capital, in accordance with the guidelines on loss absorption and repayment of capital and dividends.

FIL Life maintains an efficient capital structure from equity shareholders' funds, consistent with the Company's risk profile and the regulatory and market requirements of its business. In line with the Capital Management Policy, the firm seeks to hold a discretionary buffer over the total of the greater of the SCR, plus the Master Trust guarantee amount and ORSA requirements. The discretionary buffer is subject to ongoing monitoring by management and the Board. In 2021 the minimum target capital solvency ratio, including the internal buffer, was 122%. As at 31 December 2021 the Company's capital exceeded this target.

Integration of Risk and Capital Management

Risk and capital management are embedded within the Company's business and decisionmaking processes. Strategic business decisions are risk-assessed and evaluated for their capital impact prior to being finalised. The Risk function and the Finance function evaluate and challenge such assessments.

FIL Life's Own Funds continued to be managed such that they have low liquidity and market risk. Daily monitoring of liquidity requirements proceeded as usual. Further details on the capital management of the Company can be found in Section E.

Any Other Information

Duncan Robertson replaced Julian Webb as the new CEO with effect from 13 April 2021.

John Clarke replaced Edward Harley as the UK MLRO with effect from 10 March 2021.

Jill Holohan replaced Anthony Lanser as an Executive Director with effect from 7 July 2021.

Wendy Mayall resigned and was replaced by George Reid as an Independent Non-Executive Director and Chair of the Audit Committee with effect from 2 September 2021.

John Jenkins replaced Oliver Gillespie as Chief Actuary at Milliman LLP subject to regulatory approval.

A. Business and Performance

A.1. Business

A.1.1. Information regarding the Company

The legal name of the undertaking is FIL Life Insurance Limited.

FIL Life was founded in 1998 to provide a selection of unit-linked Defined Contribution (DC) pension products to members of UK company pension schemes to save for their retirement.

The Company's business mainly comprises of unit-linked pension funds, with a small legacy annuity book.

There are two levels of service offered:

- Investment Only Pension schemes can access FIL Life's investment platform to offer a range of investment opportunities to their plan members. The platform links to the scheme's chosen plan administrator, usually a specialist third party administrator.
- Full Service FIL Life offers a comprehensive administration and record keeping service to pension trustees and employers, in addition to providing access to its investment platform.

FIL Life operates an open architecture investment platform. Its life funds are invested in a range of underlying funds managed by companies within the FIL Group and other fund managers and insurers. This provides pension trustees and employers with the ability to construct an investment solution which meets their needs and those of the plan members. Trustees or employers often engage the services of an investment adviser to help with investment strategy and design of the portfolio.

As at 31 December 2021, the Company provided pension solutions for a total of 430 schemes (December 2020: 415) and 617,354 members (December 2020: 594,733). There were 21 new schemes taken on during the period (December 2020:13).

As at 31 December 2021, the Company has AUA of £42.1bn (December 2020: £36.8bn). The Company has accepted premium fees on contracts, classified as investment contracts, amounting to £3.6bn (December 2020: £2.1bn) and incurred claims of £3.4bn (December 2020: £1.1bn).

The Company made a profit after taxation of $\pounds 2.9m$ (December 2020: $\pounds 1.3m$). This amount has been transferred to the retained reserves.

The Directors do not propose a dividend for the full year end 31 December 2021 (December 2020: Nil).

The Company is expected to remain profitable in line with the IASA with FPM. The agreement ensures that costs for operational expenses relating to FIL Life's activities do not exceed 95% of net income. In the event that AUA falls by more than 40% in any 12-month period, operational expenses will not exceed 92.5% of FIL Life's net income.

A.1.2. Regulatory Supervisor

The Company is authorised and regulated for prudential purposes by the Prudential Regulation Authority, Bank of England, 20 Moorgate, London, EC2R 6DA.

The Company is regulated for conduct purposes by the Financial Conduct Authority, 12 Endeavour Square, London E20 1JN.

The Company is the Scheme Funder and Strategist for the Fidelity Master Trust which is regulated by The Pensions Regulator, Napier House, Trafalgar Place, Brighton BN1 4DW.

A.1.3. Auditor

The Company's external auditor is PricewaterhouseCoopers LLP, 7 More London Riverside, London, SE1 2RT.

A.1.4. Ownership

FIL Life is 100% owned by FIL Ltd, a company incorporated in Bermuda. FIL Life has £12m authorised share capital, and £12m of ordinary share capital, which is fully paid-up, as well as distributable reserves.

FIL Life has no direct ownership connection with any other company in the FIL Group, other than its parent.

A.1.5. Group Structure

FIL Life is part of the wider FIL Group, as shown in Chart A.1. FIL Life is not part of an Insurance Group under the definition of Solvency II.

The group is structured as follows:

- FIL Ltd is the parent company of FIL Life and is the ultimate holding company within the FIL Group. FIL Ltd is regulated by the Bermuda Monetary Authority (BMA).
- FIL Ltd is also the parent of FIL Holdings (UK) Ltd (FHL). FHL is regulated on a consolidated basis by the FCA, making it an "FCA consolidation group" under the EU Capital Requirements Regulation.
- FIL Life outsources its operational activities to FIL Pensions Management (FPM) under an IASA. FPM is an FCA regulated subsidiary of FHL.
- FIL Wealth Management Limited (FWM), formerly named FIL Retirement Services Limited provides pre- and atretirement guidance and advice for FIL

Life's pension scheme members. FRS is an FCA regulated subsidiary of FHL.

- FIL Investment Services (UK) Limited (FISL) is the Authorised Corporate Director for Fidelity's UK fund range. FIL Life selects a number of these funds for inclusion on its pension platform. FISL is an FCA regulated subsidiary of FHL.
- FIL Fund Management Limited (FFML) is the investment manager for Fidelity's Luxembourg fund range. FIL Life selects a number of these funds for inclusion on its pension platform. FFML is a BMA regulated subsidiary of FIL Ltd.
- FIL Life uses FIL Investment Management Limited (FIML) as paymaster for expenses. FIML is a nonregulated subsidiary of FHL.
- FIL Life uses Financial Administration Services Limited (FASL) as settlement agent for the buying and selling of thirdparty funds. FASL is an FCA regulated subsidiary of FHL.

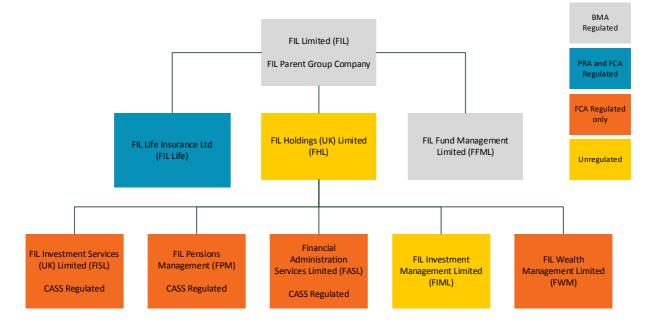


Chart A.1 Simplified Group Structure Chart

A.1.6. Material Lines of Business and Geographical Areas

FIL Life offers the following unit-linked savings products, written as life insurance contracts, to trustees, employers and employees of UK pension schemes:

- Personal Pensions, including a Group Personal Pension Plan, Stakeholder Pension Plans and Buy-out Plans. These pension products are not marketed to individuals; FIL Life distributes these products via employers as plan sponsors, or via trustees in the case of buy-out plans.
- Investment and administration services to Occupational Pension Schemes, including Additional Voluntary Contribution Plans.
- Investment Services for Occupational Pension Schemes without associated plan administration.
- Master Trust Scheme which acts as a multi-employer occupational pension scheme.

FIL Life also has a small, **legacy annuity book**, but has not written annuities since July 2010.

FIL Life does not operate in any geographical area other than the UK and does not write 'with-profits' business.

A.1.7. Significant Business or External Events

A.1.7.1.COVID-19

The COVID-19 pandemic continued to have an impact throughout 2021, on the Company and wider FIL Group, its clients and the economy as a whole. With the success of the UK Government's roll out of a comprehensive vaccine programme the FIL Group reopened its UK offices on 19 July in line with Government guidelines. The Group monitored the situation closely; implementing a series of controls to ensure the protection of all its employees during the pandemic. This was still in operation at the end of 2021. FIL Life and the entire FIL Group maintained comprehensive business continuity arrangements, locally and globally across all business functions. These plans involved the vast majority of staff working from home, including customer contact centre staff.

FPM, FIL Life's primary administration outsourcing provider, retained 100% capability to continue operations with staff working from home. All staff had the required equipment and accessed internal systems remotely within secure environments. Operational and Client Servicing across business areas continued to function as normal.

Keeping customers well-informed during the crisis has been a top priority for the Company, and regular updates have been published on the Fidelity Retirement website. FIL Life has been working with scheme employers to understand the potential impacts on their business and servicing requirements as a result of COVID-19.

Further information on the impact of COVID-19 on the Company can be found under sections B.7.3, C.7.3, D.4 and E.6.2.

A.1.7.2. Ukraine Crisis

Given the recent escalation of events due to Russia commencing an invasion of Ukraine, this is an extremely uncertain time, with heightened concern broadly about the situation, the human cost and also potential for volatility in financial markets. We are monitoring the situation very closely, with all relevant teams across Fidelity International meeting regularly so we can react swiftly and ensure we meet the needs of our clients. Market volatility is an inevitable and inherent part of investing, and we have well established processes in place to deal with it, as well as Business Continuity Plans and robust processes in place to deal with fund liquidity, cyber related issues and other operational risks that may arise.

The US, EU and UK and other governments have issued sanctions against Russia targeting individuals, companies, and sectors. In consultation with our key stakeholders, we will review and comply with any economic sanctions imposed where required. From a supplier perspective, FIL Life has no material exposure to Russia or Belarus involving counterparties or vendors at this time. The FIL Group has a system in place to evaluate counterparties and vendors in line with our policies and sanctions-related obligations. We will continue to implement this policy and system.

A.1.7.3. Brexit

As previously reported following the UK's exit from the EU and ending of the transitional period on 31 December 2020, the Company and wider FIL Group had taken any necessary action. The Company keeps its pension policy under review to ensure that products and services continue to meet client needs and regulatory requirements.

There were no other significant internal or external events which had a material impact on the solvency or financial condition of the Company.

A.2. Underwriting Performance

A.2.1. Overview

FIL Life's business does not involve accepting any material insurance risk and therefore, no traditional underwriting is required. Accordingly, there is no quantitative information on underwriting performance to report.

The Company has limited exposure to pricing underwriting risk due to the IASA with FPM. FIL Life's pricing model aims to develop a framework to support flexible pricing options required to meet the needs of the business. Pricing is tailored to each scheme and is dependent upon the metrics of the plan at take on and projected into the future.

The Company's Underwriting and Pricing Policy sets out the terms on which new business is written.

FIL Life has a small portfolio of GBP denominated single and joint life annuity policies, all of which are currently in-payment. These consist of policies, with an average annual payment of approximately £524 and a current average age of approximately 72 years. No new annuities have been written since July 2010. At 31 December 2021, the BEL in respect of these contracts, before

allowing for reinsurance, amounted to £10.7m (December 2020: £12.1m). This annuity book is fully reinsured thereby removing any mortality risks from FIL Life.

A.2.2. Underwriting Performance

With regards to the unit-linked pensions business, the primary costs and rewards of investing are passed on to pension scheme members. The assets and liabilities of the Company are therefore, closely matched. FIL Life earns a management fee based upon the level of AUA.

Table A.1: Total Fee Income

Income 31 Dec 202		31 Dec 2020
	£'m	£'m
Total Fees	67.3	29.6

During the year ended 31 December 2021, the Company accepted premiums on contracts classified as investment contracts amounting to £3.6bn (2020: £2.1bn) and claims of £3.4bn (2020: £1.1bn). There were 21 new schemes on-boarded in the financial period to 31 December 2021 (2020: 13).

The increase in fee income was a result of an increase in the average AUA.

A.3. Investment Performance

A.3.1. Overview

FIL Life funds are fully invested in funds managed by FIL Group companies and other fund managers and insurers. FIL Life's funds are all unit-linked and so the risks and rewards of investing are directly attributable to the members. The performance of the funds only impacts FIL Life in so far as the Company earns an Annual Management Charge (AMC) on the AUA.

The investment performance has no direct impact on the Company's performance, other than through the small amount of seed capital that FIL Life places into new funds. Market risk exists on this capital, as the units seeded are owned by the shareholders. The return on the seed capital is considered immaterial to the Company.

Investment performance indirectly impacts the business through the effect it has on AMCs. The valuation of the AUA adjusts to market

movements and consequently, the fees due to the Company may be impacted.

The Company does not actively invest surplus shareholder funds. Funds are held in cash or cash equivalents i.e. liquidity funds. These cash and cash equivalents generate interest which is recognised in the profit and loss account as earned income.

Performance information on underlying funds is presented to the Board on a quarterly basis.

A.3.2. Investment Performance

Table A.2: Change in Value of Investments

Performance	31 Dec 2021	31 Dec 2020	
	£'m	£'m	
Investment	5,253.8	3,611.2	

The increase in the investment performance was a result of the market recovery from the previous year's reaction to Covid-19.

Income and expenses by asset class are not applicable as the Company is a unit-linked business only.

There are no gains/losses recognised directly in equity.

There are no investments in securitisation.

A.4. Performance of Other Activities

A.4.1. Material Income

FIL Life's income is primarily the AMC from Fidelity funds and those managed by fund partners, together with record keeping fees as shown below:

Table	A.3:	AMC	and	Record	Keeping
Incom	е				

Income	31 Dec	31 Dec
	2021	2020
	£'m	£'m
AMCs	64.9	28.5
Record-keeping Fees	2.4	1.1

A.4.2. Material Expenses

FIL Life's material expenses relate to charges for administration services provided by FPM under the IASA. Other significant expenses incurred by FIL Life include regulatory, audit and actuarial fees as shown below.

Table A.4: Expenses

Expenses	31 Dec 2021 £'000	31 Dec 2020 £'000
Administration	62,565	27,380
Regulatory Fees	958	554
Audit Fees	249	113
Actuarial Fees	172	103

FIL Life's financial profile is expected to remain the same over the planning period, although income, and the expected payments made to FPM under the IASA, will change in line with the income generated on assets.

The regulatory, audit and actuarial fees are incurred by FIL Life and this would reduce any payment under IASA.

A.4.3. Leasing

There are no leasing arrangements.

A.5. Any Other Information

There is no other material information relevant to the Company's business and performance.

B. System of Governance

B.1. General Information on the System of Governance

B.1.1. The FIL Life Board

The Board is collectively responsible for the effective stewardship of the Company. The Board has the overall responsibility for business decisions and for compliance with the regulatory system. The main responsibilities of the Board include:

- Setting the Company's strategic aims and objectives
- Ensuring the Company has an effective system of governance
- Establishing the risk appetite of the business and ensuring that there is an

appropriate risk management framework and control environment

- Approving the annual financial statements and key actuarial assumptions
- Approving changes to the Company's capital structure or regulatory capital
- Providing oversight of the outsourced service providers, including FPM.

The Board considers the Company's system of governance as appropriate and adequate given the business model, which is neither large, nor complex. Although FIL Life is part of the FIL Group, the Board is mindful of the requirement for a governance structure which enables it to function as the sole life insurance company in the UK.

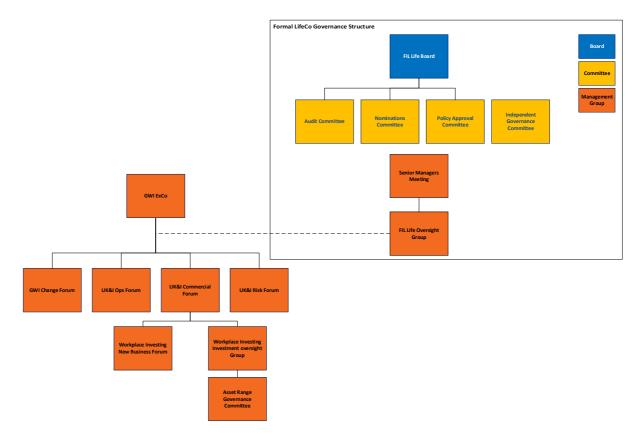
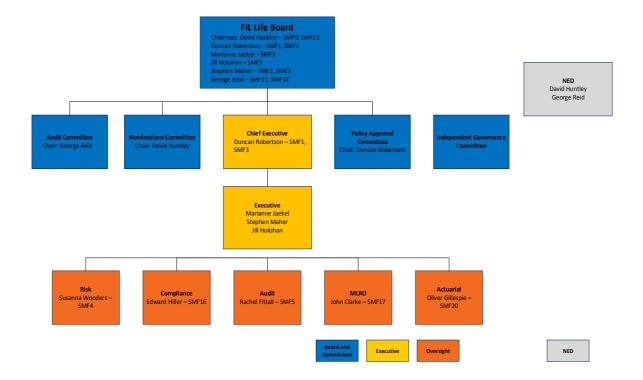


Chart B.1: FIL Life Governance Structure as at 31 December 2021



The Company's Board comprised six Directors as at 31 December 2021 - two independent, non-executive Directors and four executive Directors.

FIL Life has procedures in place to ensure that the Board's management of conflicts of interest and its powers for authorising certain conflicts are operating effectively. Each director is required to notify the Board of any actual or potential situational or transactional conflicts of interest. The directors are also required to update the Board with any changes to the facts and circumstances surrounding such conflicts.

The FIL Life Governance structure is illustrated in Chart B.1. It shows the Board, its sub-committees and management groups. The Board is also supported by key control functions such as Risk, Internal Audit, Compliance, the Money Laundering Reporting Officer (MLRO) and the Actuarial function. In addition, functions such as Finance and Technology have vital roles to play in the sound and prudent management of the business.

The FIL Life Board reports and escalates matters to the FIL Ltd Board. Although the

Board may delegate authority to subcommittees or management to act on its behalf in respect of certain matters, where it does so, it has mechanisms in place for documenting the delegation and monitoring the exercise of delegated functions. The Board cannot abrogate its responsibility for functions delegated.

The Board will satisfy itself as to the appropriateness of all policies and functions for the Company and in particular that these take full account of UK laws and regulations and the supervisory requirements of the PRA and FCA, where appropriate.

During the reporting period, there has been a change in governance structure aimed at ensuring that we are as efficient with stakeholders time as possible. This has led to a restructure of business and entity Management Group forums.

B.1.2. Committees to the Board

The following committees have delegated authorities from the Board:

 The Audit Committee is responsible for:
 (i) monitoring the integrity of FIL Life's annual financial statements and advising the Board whether the financial statements show a fair, balanced and understandable assessment of the financial position, (ii) monitoring the independence of the auditors. recommending to the Board the appointment or re-appointment of the auditors, (iii) approving non-audit services, (iv) reviewing the annual Actuarial Valuation, including the underlying methodology and assumptions and (v) monitoring the effectiveness of the Internal Audit function. This committee is chaired by George Reid.

- Nominations Committee The is responsible for the identification and nomination for the approval of the Board of candidates to fill Board vacancies. In fulfilling its responsibilities, the committee reviews the structure, size and composition of the Board, including the balance of skills, knowledge, experience and diversity. This committee is chaired by David Huntley.
- The Policy Approvals Committee reviews each of the Company's policies and recommends the approval or amendment of policies to the Board. This committee is chaired by Duncan Robertson.
- The Independent Governance Committee (IGC) is responsible for assessing the value for money of the Company's Group Personal and Stakeholder Pension Plans. It operates on behalf of members of workplace investing pensions which are not in trust-based schemes. Critically, the IGC must be independent. As a result, there is no reporting line into the FIL Life Board or any other FIL Group board or committee. Committee membership is outsourced to PTL UK. This committee is chaired by Kim Nash.

B.1.3. Management Groups

The Chief Executive Officer (CEO) is supported by various Senior Manager Function holders and management groups in the performance of his duties.

- The FIL Life Senior Managers Meeting is to assist the Senior Manager Function holders in the performance of their Senior Manager duties within the bounds of their authority.
- The FIL Life Outsource Oversight Group is responsible for overseeing outsourced activities and monitors outsourced providers. This forum receives input and data feeds from other management forums.

Other business forums established to support the day to day running of the WI business within the Fidelity Group include:

- The Global Workplace Investing Executive Committee (GWI ExCo) implements the overall GWI strategy, in line with the broader group strategic direction. by setting the underlying business objectives and priorities and effectively managing the day-to-day running of WI as a global business to deliver on the overarching corporate vision.
- The UK & Ireland WI Risk Forum, which was established to oversee, and be a point of escalation, for all risk, compliance and audit matters relating to Fidelity's UK and Ireland WI businesses.
- The UK & Ireland WI Operations Forum, which was established to oversee, and be a point of escalation, for all day-to-day operational matters relating to Fidelity's UK and Ireland WI businesses.
- The UK & Ireland WI Commercial Forum, which was established to oversee, and be a point of escalation, for all commercial matters including decisions on new client / industry initiatives. This includes oversight of Workplace Investing New Business Forum which is responsible for reviewing and approving new non-standard business and significant changes to existing schemes, prior to entering contractual obligations. It also oversees the Workplace Investina Investment Oversight Group (WIIOG), which is responsible for overseeing products, funds and the platform to ensure

these remain fit for purpose. The CEO has delegated investment product governance to this forum.

 The Global WI Change Forum was established to oversee, and be a point of escalation, for all Global WI change related activities.

B.1.4. Oversight Functions

FIL Life benefits from the support of certain centralised governance functions within the FIL Group:

- Section B.3 gives an overview of the Risk function.
- Section B.4 describes the responsibilities of the Compliance function and MLRO.

 Section B.5 describes the responsibilities of the Internal Audit function.

FIL Life has outsourced the Actuarial function and the Chief Actuary position to Milliman LLP. The Chief Finance Officer in conjunction with the FIL Oversight Group have responsibility for the oversight of the outsourced Actuarial function. The Actuarial function is described in more detail in B.6.

B.1.5. Senior Managers & Certification Regime

The Company has been subject to SMCR since 10 December 2018.

Under the SMCR, FIL Life had a number of Senior Management Functions (SMF) in place at 31 December 2021, as listed in Table B.1. Table B.2 outlines the Senior Management Functions not applicable and explains why FIL Life does not require these functions.

Ref	Senior Management	Role Allocation	Holder and Responsibilities
	Function		
SMF 1	Chief Executive Function	Chief Executive Function	Duncan Robertson who is a Board Director & Head of Cross Border WI, and responsible for the day-to-day running of the business and staff conduct.
SMF 2	Chief Finance Function	UK Chief Finance Function	Stephen Maher who is responsible for the management of financial resources, the production and reporting of financial statements and the identification and management of risks associated with climate change.
SMF 3	Executive Director	Executive Director	Stephen Maher
SMF 3	Executive Director	Executive Director	Jill Holohan
SMF 3	Executive Director	Executive Director	Marianne Jaekel
SMF 4	Chief Risk Function	Chief Risk Function	Susanna Wooders who is responsible for firm-wide risk management and the performance of the ORSA.
SMF 5	Head of Internal Audit	Head of Internal Audit	Rachel Fittall who is responsible for the management of the Internal Audit function
SMF 9	Chairman	Chairman	David Huntley who is an independent Non-Executive Director responsible for chairing the Board.
SMF 11	Chair of Audit Committee	Chair of Audit Committee	George Reid who is an Independent Non-Executive Director.
SMF 14	Senior Independent Director	Independent Director	George Reid

Table B.1: Senior Management Functions as at 31 December 2021

Ref	Senior Management Function	Role Allocation	Holder and Responsibilities
SMF 16	Compliance Oversight	Business Compliance Director	Edward Hiller who is responsible for the oversight of the firm's compliance with its obligations under the regulatory system in which the FCA and PRA have responsibility.
SMF 17	Money Laundering Reporting	UK MLRO	John Clarke who is responsible for the overall management and reporting of financial crime matters on temporary basis pending the approval of the application for a new MLRO SMF17.
SMF 20	Chief Actuarial Function	Chief Actuary	John Jenkins of Milliman LLP who is responsible for the actuarial services provided, is pending regulatory approval.

Table B.2: Senior	· Management	Functions	not an	plicable to	FII Life
	management	i unotiono	not up		

Ref	Senior Management Function	Role Allocation	Holder and Responsibilities
SMF 6	Head of Key Business Area	N/A	N/A as FIL Life does not meet the quantitative criteria for this function.
SMF 7	Group Entity Senior Manager	N/A	N/A as due to outsourcing, FIL Life only has Board members and oversight functions.
SMF 10	Chair of Risk Committee	N/A	N/A as due to the size of the Company, risk management activity is performed directly by the Board with the support of the Chief Risk Officer.
SMF 12	Chair of Remuneration Committee	N/A	N/A as due to the extensive outsourcing arrangements, FIL Life itself does not have any employees and therefore does not have a Remuneration Committee
SMF 15	Chair of the With-Profits Committee	N/A	N/A as FIL Life does not write 'with profits' business.
SMF 18	Other Overall Responsibility	N/A	N/A as no business activities are done within FIL Life. All activities and operations are outsourced. The accountability for the oversight of each outsourced arrangement is held by an appropriate SMF.
SMF 20a	With-Profits Actuary	N/A	N/A as FIL Life does not write 'with profits' business
SMF 23	Chief Underwriting	N/A	N/A as FIL Life's business does not involve accepting any material insurance risk and therefore no traditional underwriting is required.
SMF 23a	Underwriting Risk Oversight Function	N/A	N/A as FIL Life neither offers guarantees, nor writes new annuity business. It is only applicable for Managing Agents in the Lloyd's Market.
SMF 23b	Conduct Risk Officer	N/A	It is only applicable for Managing Agents in the Lloyd's Market.
SMF 24	Chief Operations	N/A	N/A as all technology and operations are outsourced. The accountability for the oversight of this outsourced arrangement is held by an appropriate SMF.

B.1.6. Changes to the System of Governance

The Company's governance is reviewed regularly to ensure it meets best practice standards and external expectations. For regulatory purposes a governance map is reviewed on a quarterly basis.

B.1.7. Details of Remuneration

FIL Life has no employees as at 31 December 2021. All operational services are provided by FPM. Executive salaries for Directors are set outside of the Company at FIL Group level. For these reasons FIL Life does not have a separate Remuneration Committee.

Except for the Independent Non-Executive Directors, the Company does not remunerate any member of the Board for their service. Fees for the Independent Non-Executive Directors are set at an appropriate level to reflect the time commitment required to fulfil the role, the responsibilities and duties of the positions, and typical practice amongst other financial institutions.

The FIL Group has a Remuneration Policy which includes the relevant principles governing how the FIL Group remunerates its members of staff.

B.1.7.1. Remuneration Policy – Application

The FIL Group applies its Remuneration Policy and practices in a way and to the extent that is proportionate to its size, its internal organisation and the nature, scope and complexity of its activities. No individual is incentivised to put the capital of FIL Life at risk.

B.1.7.2. Remuneration Policy – Approach

The approach to remuneration has always been designed to support the long-term business interests of FIL Group shareholders, which in turn is based on delivering value to customers over the long-term, to reflect the asset management risk model and to deliver long-term sustainability. This model is consistently applied locally to each subsidiary entity in the FIL Group. The Remuneration Policy is:

 globally consistent, underpinned by a common philosophy and guiding principles which is overseen and supervised by the FIL Remuneration Committee (a sub-committee of the FIL Limited Board);

- consistent with, and promotes, effective risk management;
- consistent with the interests of both our clients and our shareholders; and
- in line with business results.

B.1.7.3. Performance and Variable Remuneration Entitlements

At an individual level, employees are formally assessed at least once a year. The performance assessment of all employees includes both qualitative and quantitative elements, where appropriate. It is conducted in time to allow formal performance ratings to feed into the recommendations for fixed and variable awards. The variable pay structure for performers rewarding high is fully discretionary. It is determined by individual performance and overall company affordability. Those who recommend/approve awards for employees are apprised of any risk and compliance issues, breaches or failure that may be relevant for those decisions and deemed can make adjustments, as appropriate, to reflect them.

B.1.7.4. Retirement Arrangements

The FIL Group provides a DC pension plan for its employees. Pensions and other core benefits, such as medical insurance, permanent health insurance and holidays, are intended to be competitive in the local markets in which they are awarded.

B.1.7.5. Remuneration Governance

Remuneration Policy at FIL Ltd is set at group level, in keeping with FIL Group policies and practices. Subsidiary company Boards have no formal responsibility for setting local remuneration policy, except where explicitly required by local legal or regulatory for reviewing requirements, or the compensation of locally employed staff. The Board has reviewed the FIL Group Remuneration Policy to ensure that it is appropriate and aligned with the Company's regulatory responsibilities.

The Remuneration Policy Statement is prepared by the FIL Group Compensation

team in conjunction with Compliance. It is approved by the FIL Remuneration Committee and noted by the FIL Life Board.

B.1.7.6. Annual Review

On an annual basis the FIL Remuneration Committee will review the terms of the Remuneration Policy. It assesses whether its overall remuneration system is operating as intended and is compliant with the obligations on remuneration, as set out within the relevant and applicable directives.

B.1.7.7. Material Transactions

There were no material transactions related to FIL Life shareholders, persons who exercise a significant influence and with members of the administrative, management and supervisory bodies during the reporting period.

B.1.8. Integration of Risk Management, Internal Audit, Compliance and Actuarial Function into the Organisational Structure and Decision-Making Process

See B.3 for information about how the Risk Management function is integrated into the organisational structure and decision-making processes of the Company.

See B.4 for information about how the Compliance function is integrated into the organisational structure and decision-making processes of the Company.

See B.5 for information about how the Internal Audit function is integrated into the organisational structure and decision-making processes of the Company.

See B.6 for information about how the Actuarial function is integrated into the organisational structure and decision-making processes of the Company.

B.2. Fit and Proper Requirements

B.2.1. Expertise Required

All senior management functions, nonexecutive directors and key function holders need to have the necessary authority, resources and operational independence to carry out their tasks. The specific requirements concerning skills, knowledge and competence for the key function holder are that a person:

- has the personal characteristics, including being of good repute and integrity;
- possesses the level of competence, knowledge and experience;
- has the qualifications; and
- has undergone or is undergoing all training to enable them to perform his or her function effectively and in accordance with any relevant regulatory requirements. This includes requirements under the regulatory system which enable sound and prudent management of the Company, including training on the UK regulatory code of conduct.

B.2.2. Process and Monitoring

As a regulated Life insurance firm, FIL Life is required to ensure that all individuals who carry out SMCR responsibilities or key functions are fit and proper and adhere to regulatory requirements in order to discharge the responsibilities allocated to them. As FIL Life has no employees, it has no certified staff.

The Fit and Proper process applies to all the individuals subject to the UK regulators' SMCR. The implementation of the Fit and Proper process is subject to periodic monitoring by Business Compliance and review by Internal Audit.

As part of the Fit and Proper assessment, the following steps are carried out:

- Identification of the candidate through a clear job specification and a rigorous interview and selection process which is carried out to ensure only prospective employees who are able to meet, or meet with appropriate development, the competence (in terms of levels experience and formal qualifications, where appropriate) are recruited. Interviews are documented.
- References and background checks are carried out. Referral is made to the Financial Services Register and detailed independent reference and background checks are performed.

- The CEO or line manager manages an induction process for Board members and SMF holders, respectively.
- All newly appointed SMF holders are provided training by Compliance to ensure the individual understands their legal and regulatory responsibilities. All new directors are provided Director Induction Training according to their needs.
- The CEO or line manager assesses the skills gap of the Board member, or SMF holder respectively, and ensures appropriate training is arranged.
- Board members and all those subject to SMCR are expected to maintain and update their knowledge, particularly with regards to legal, regulatory, information technology, market and financial developments which could affect the future performance and development of FIL Life.
- SMF are required to confirm on an annual basis their requirement to remain fit and proper and to meet the expectations of the SMCR. The assessment is supported by formal record keeping and the Prescribed Responsibility (PR) for this sits with the CEO.
- Ongoing independent checks are carried out to ensure individuals remain fit and proper.
- When an individual who performs either an SMF or key function leaves FIL Life, and/or transfers to a new role within the FIL Group, the leaver must conduct a handover of all relevant information in line with FIL's Handover Policy. The leaver should be de-briefed by HR/other relevant parties to confirm the reasons for their departure and to gather information about their experience of performing their role.

The only exception to the above is for the SMF 20 Chief Actuary function which is outsourced to Milliman LLP. FIL Life confirms that Milliman LLP's own internal procedures meet the necessary requirements.

B.3. Risk Management System, including the ORSA

B.3.1. Enterprise Risk Management Framework

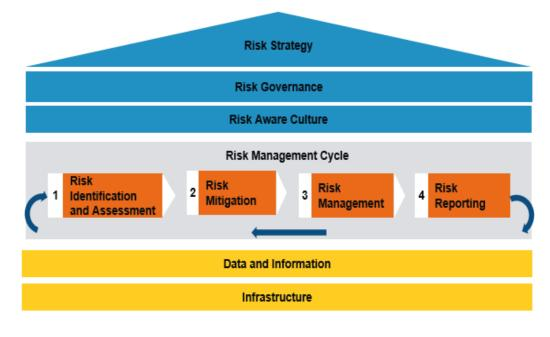


Chart B.2: Risk Management Framework

The robust management of risk plays a central role in the execution of FIL Life's strategy and is a key focus area for the Board, its directors and all contributing business areas. Risk management activities are designed to protect FIL Life's clients, policyholders and assets. FIL Life aims to identify and manage its risks in line with an agreed risk management framework derived from industry practice.

FIL Life is part of the FIL Group and has therefore, adopted the group-wide Enterprise Risk Management (ERM) Policy, supported by individual policies specific to FIL Life. The holistic management of risk is defined by the ERM Policy, which is designed to support the effective identification of risks, events and trends that may significantly affect FIL Life's ability to achieve its strategic goals or maintain its operations. The ERM Policy includes the following core foundations:

- application of a common enterprise-wide risk management framework, activities and processes across the organisation;
- clear assignment of roles, responsibilities and accountabilities for risk management;

- the effective use of appropriate risk identification, mitigating and management strategies;
- the integration of relevant, reliable and timely risk management information into reporting and decision-making processes; and
- the identification and assessment of existing and uncertain future events that may influence the achievement of business plans and strategic objectives.

Chart B.2 reflects how core elements of the ERM Framework applied across Operational, Strategic, Financial and Investment risk-types align to support FIL Life's Risk Strategy.

FIL Life carries out an ORSA to determine its overall solvency and risk needs and to ensure that it maintains sufficient financial resources at all times. This is performed in line with the Company's approved ORSA Policy.

B.3.2. Risk Management Strategy & Appetite

B.3.2.1. Risk Strategy

FIL Life's risk strategy is to ensure that effective risk management is embedded in all core operating and decision-making processes across the Company. It aims to ensure that existing and emerging risks are identified and managed within acceptable risk limits for financial risk and within agreed risk tolerances for non-financial risks.

FIL Life's overall approach recognises that risk-taking is an essential part of doing business and therefore, cannot always be eliminated. FIL Life's risk management strategy aims to achieve the following:

- Operate in a legal and ethical manner to safeguard clients, members and assets, whilst allowing sufficient operating freedom to secure a satisfactory return.
- Risks must be fully understood and adequately measured to ensure that the risk exposure is appropriate for the returns anticipated.
- Operate a governance structure that ensures that risk-taking is controlled in an appropriate manner.
- Take proactive actions to address issues, negative risk trends or control weaknesses, or changes in the external or internal business environment

B.3.2.2. Risk Appetite

The Risk Strategy is supplemented by a risk appetite framework (the framework) which includes Risk Appetite Statements and related metrics. These reflect the aggregated level of risk that the Company is willing to assume, or tolerate, to achieve its business objectives. This is an essential part of the framework which ensures that the business is carried out safely and within pre-defined boundaries.

The Board reviews and approves the Risk Appetite Statement annually.

B.3.3. Risk Governance

The FIL Life Board has ultimate responsibility for risk management within the organisation. Its risk responsibilities include:

- promoting an effective risk culture within the organisation by setting the tone from the top;
- adopting group-wide Risk Management policies, and approving the FIL Life Risk Appetite Statements and Policies;
- ensuring clear accountability for risk management; and
- seeking regular assurance that the risk management system is functioning effectively and that significant risks are being managed in line with policy.

The Risk function is an independent function which assists FIL Life in the identification, evaluation and management of risks. It provides oversight and challenge of FIL Life's risk profile and produces independent risk reports for the FIL Life Board.

B.3.3.1. The Three Lines of Defence

FIL Life operates a 'three lines of defence' model, as summarised below:

Table B.6:	The	Three	Lines o	of Defence
------------	-----	-------	---------	------------

	1st Line of Defence	2nd Line of Defence	3rd Line of Defence
Functions	Business Line Management and Employees Management Groups	Oversight and specialist functions such as Legal, Compliance and Risk	Internal Audit
Role	Responsible for day- to-day operations, for adhering to relevant policies and maintaining an effective and efficient system of risk management and internal control.	Provides policies, standards and objectives, and independent oversight of performance and risk management within FIL Life.	Provides independent assurance on the effectiveness of the systems and controls in FIL Life, including financial, operational, compliance and risk management.

B.3.4. Risk Aware Culture

A strong risk aware culture is critical to reinforce and support FIL Life's ERM framework and processes. A risk aware culture is defined as the aspect of the organisation's culture and behaviour which determines its ability and willingness to identify, understand and action risk in a timely and effective manner.

FIL Group has adopted an approach to promote, embed and measure a strong risk aware culture across the organisation, including reinforcing individual behaviours and capabilities that are aligned to FIL Life's core values and beliefs. This approach also includes consideration the of risk accountability and the right risk behaviours in compensation performance the and management decisions.

The risk-led framework aims to establish oversight, provide thematic analysis and indicate where conduct issues require escalation. 'Good conduct' is defined primarily in terms of customer treatment by the firm, which in turn is supported by the integrity and risk-awareness of individual employees in pursuit of the following objectives:

- Customer treatment by the firm: demonstrate value-for-money, good outcomes and no detriment to the customer.
- Integrity of employees: demonstrate employees act with integrity and impartiality, and consistently put client interests before their own.
- Risk awareness of employees: demonstrate proactive identification and timely escalation of risks and issues, and proper ownership in remediation.

B.3.5. Risk Identification and Assessment

The Risk Taxonomy, reviewed and updated at least annually, provides a consistent approach for the classification, identification and definition of risk and covers all relevant risks across the organisation. Risk owners are responsible for ongoing and timely risk identification, in alignment with the Risk Taxonomy, considering multiple sources of internal and external emerging risk.

All staff are responsible for identifying and escalating risk events. Each risk event is assessed for its severity according to a predefined impact matrix. Significant events are escalated and notified to senior stakeholders within 24 hours of becoming apparent. Internal and external risk events are used to inform risk assessment and scenario analysis activities.

As part of the risk management cycle, risk self-assessments are conducted regularly by 1st line teams to confirm risk levels and impacts. Defined processes and principles are followed to establish risk materiality, and to identify root causes, drivers, themes and impacts of individual and aggregated risks. Mitigating actions are determined for risks outside of appetite. The Chief Risk Officer reviews and challenges the aggregated risks identified and assessed by the risk owners.

To gain a complete view of the risk profile and a view of idiosyncratic risks, risk assessments are supplemented by scenario analysis activity. Scenario analysis is used to assess the impact of extreme but plausible risks. The scenarios assess the exposures that could significantly affect FIL Life's financial performance or reputation. They are an important component of the risk framework. Scenario analysis and stress testing are carried out annually as part of the ORSA process or on an ad-hoc basis if triggered by a significant change in risk profile.

B.3.6. Risk Mitigation

Risk mitigation strategies at FIL Life are crucial for ensuring levels of residual risk are managed within risk appetite. They include a defined control environment, action management processes (remediation), strategic de-risking processes, risk transfer (insurance) or reduction of exposure.

A risk profile view is currently obtained on a quarterly basis by assessing all available information for each material risk. Risks are compared against risk appetite thresholds and mitigation actions are recommended to the Board, where appropriate. FIL Life and its service provider FPM have established RCSAs which include the identification and documentation of key risks and controls.

B.3.7. Risk Management

All risk exposures are aggregated and reported, where appropriate. Key risk concentrations are identified and analysed. Root cause themes are assessed across the population of risk events to drive prioritisation and management action. Aggregated risks are identified and assessed against risk appetite, prior to evaluation by the Board. The risks are also benchmarked against the Risk Taxonomy and internal/external information.

All material risks are underpinned by KRIs, used to monitor and track changes to risk exposures over time.

Actions are identified from various risk management activities, for example risk assessments, risk events, thematic reviews and scenario analysis activity. These are prioritised by management on a regular basis and monitored to completion. The FIL Life Board receives regular updates on the status of material risks and related risk management actions.

B.3.8. Risk Monitoring and Reporting

The Company's risk profile is monitored by the FIL Life Risk Forum, which escalates matters as appropriate, including assessment of changes in the internal and external risk environments and consideration of risk events, including near misses. Monthly risk reports are produced in the 1st line of defence and discussed with accountable business heads. These detail the relevant risk profile and activity; material operational losses and other key risk matters to enable Management of the business to form an ongoing view on the overall effectiveness of the internal control environment and risk management framework.

Quarterly reporting is provided by the 2nd line of defence to the FIL Life Board.

FIL Life has adopted the FIL Group's centralised risk and data repository system, which is used to capture, aggregate and report risk data, including risk events, risk assessments, controls and evidence of escalation, review and challenge.

B.3.9. Integration of Risk and Capital Management

Capital provides the ultimate buffer for a firm to withstand financial shocks arising from severe risk events. As such, the assessment of an appropriate level of capital to hold is both an essential element of the Company's risk management framework and a mandatory requirement of the PRA.

The Company is required to meet minimum regulatory capital standards at all times. These capital reserves are monitored by the Finance and Risk functions form the basis of financial reporting to the PRA.

Risk and capital management are embedded within FIL Life's business and decision-making process as follows:

- Strategic business decisions are riskassessed by the business and evaluated for their capital impact prior to being finalised.
- The business submits its plan based on the evaluation of macroeconomic scenarios, internal risk assessments, and in consideration of stress conditions and capital implications.
- The Board reviews risk appetite thresholds and limits for appropriateness.
- Consideration of risk and capital implications of the FIL Life strategy, new products and other material business initiatives is undertaken prior to launch.
- The Company's Pricing Policy ensures minimum payback periods and profitability are achieved.
- Proactive liaising to ensure FIL Life's capital implications and ORSA requirements are considered for any developments, for example, ensuring FPM is sufficiently capitalised to provide the necessary level of service to FIL Life.

FIL Life has entered into a settlement agency agreement with another group company. This Company provides liquidity where there are settlement mismatches on trading. FIL Life has an approved liquidity policy to ensure it holds sufficient liquidity in a stressed situation to fund client deal transactions.

The FIL Life Board authorises the use of £1m of capital for the use of seeding new funds / share classes, however where multiple new funds are required in a short period of time, the Board can increase this amount as a temporary measure. As at 31 December 2021, the Board had authorised an increase up to £1.5m. Each share class of a Fund is seeded with £4,000 until assets within that share class reach a pre-determined level when it can be withdrawn.

B.3.10. Completion of the ORSA

FIL Life undertakes a full ORSA annually, with the aim of it being completed within six months of the accounting year end. An ORSA may be completed more frequently if significant changes to the risk profile of the business occur. The Chief Risk Officer assumes overall accountability for the performance of the risk and solvency assessment. The FIL Life Board takes an active role in the process. The Board reviews and approves the ORSA report.

The overall ORSA process requires risks to be identified that FIL Life might face during its strategic planning period. These risks are assessed to derive an overall picture of the risks in quantitative (capital figures) and qualitative (management actions) terms. Stress tests are performed to simulate severe circumstances which might impact FIL Life's current and future capital requirements. Reverse stress tests assess potential scenarios that would result in the failure of the Company's business model.

The ORSA process includes stress and scenario testing for each capital bearing risk. It considers the risk profile related to the Standard Formula assumptions, identifies scenarios and stress tests that deviate from the Standard Formula and explains this rationale. The Standard Formula is a series of calculations prescribed by the Solvency II Regime in order to calculate on a consistent basis between firms, the assets and liabilities or Technical Provisions. FIL Life uses the Solvency II Standard Formula for its Pillar I calculations and reporting.

In line with this approach, the ORSA forms a key input into the strategic planning process

of FIL Life. Material risks and risk limits are considered in relation to business planning, decision-making and capital management. Commensurate with its size, capital is considered at entity level and not allocated further. Explicit budgets and targets are agreed at business level, taking into account risk and capital outcomes.

B.3.11. Prudent Person Principle

FIL Life fulfils the obligations of the prudent person principle as set out in Article 132 of the Solvency II Directive. The business is almost exclusively long-term and unit-linked. Policyholders and schemes select their own investments, often with the assistance of investment consultants, under the rules and criteria permitted by FIL Life, and the Permitted Links Regulations. The unit-linked funds are only invested in a range of underlying regulated funds managed by companies within the FIL Group and other fund managers and insurers. As a result, the Company holds the underlying assets for policyholders' unit-linked investments with no unit shorting. There is no need for asset liability management.

To ensure that FIL Life retains a capital surplus, the Capital Management Policy sets out the maintenance of a buffer over and above the SCR. FIL Life invests its surplus assets in low risk investments, typically cash and liquidity funds.

Neither policyholders nor FIL Life hold complex instruments, such as securitisations, non-traded assets or any other 'non-routine' investments. There are no plans for any future change.

B.4. Internal Control System

B.4.1. Framework

The FIL Life Board has ultimate responsibility for FIL Life's system of internal control. It has responsibility for compliance with applicable laws, regulations, business standards, rules of conduct and established industry practices.

A key part of the internal control environment is the three lines of defence model described in B.3.3.1. Primary responsibility for identifying the full range of risks faced in their areas of responsibility rests with the 1st line of defence business management. They are responsible for ensuring that those risks are appropriately managed by designing and operating effective controls.

Internal Audit, Compliance, the Risk function, Actuarial function, Oversight Groups and the Board of Directors oversee the Company's Internal Control framework as outlined in B.1. Material outsourcing agreements and the role of the FIL Life Oversight Group are described in B.6.

B.4.2. Compliance Function

The Compliance team is part of the 2nd line of defence. It provides oversight and challenge over the business in performing their responsibilities in respect to compliance with regulatory requirements. Compliance is comprised of Compliance Advisory and Compliance Monitoring.

Compliance Advisory provides support and technical guidance to the business on regulatory matters and assists FIL Life to meet its regulatory obligations.

Compliance Monitoring performs ongoing monitoring of compliance with rules and any other relevant regulations. The team works with other oversight functions and the business to establish and maintain a focused, risk-based and comprehensive monitoring programme.

The Compliance function assists FIL Life in the identification, evaluation and management of regulatory risks. It produces independent compliance reports for the FIL Life Board. The Compliance function will manage any interaction with the Company's regulators.

B.4.2.1.The Money Laundering Reporting Officer

The FIL Global Head of Financial Crime Compliance is responsible for maintaining a governance framework of policies for the FIL Group. The Global Head of Financial Crime Compliance provides interpretation of the policy across the Group and offers support and guidance to local MLROs, including the UK MLRO who is responsible for FIL Life. The UK MLRO is responsible for overseeing FIL Life's compliance with the FCA's rules on systems and controls against money laundering.

B.5. Internal Audit Function

B.5.1. Overview

The Internal Audit function is performed by Group Internal Audit, responsible for the evaluation of the adequacy and effectiveness of the internal control system and all other elements of the system of governance.

The Internal Audit function is objective, independent and not subject to influence from any operating function of the Company that could impair its independence and impartiality. To ensure appropriate independence, Internal Audit has a functional reporting line directly to the Audit & Risk Committee of FIL Ltd. In performing its functions, Internal Audit has no direct responsibility or authority over any other function across the business. It is completely independent and as a result, may perform its functions and report its findings to the Audit Committee without impairment.

The Group's Internal Audit function acts as the 3rd Line of Defence. It is responsible for the independent assessment of the Company's system of governance and internal control framework to the nature, scale and complexity of the risks inherent in its business. This is achieved through delivery of an annual risk-based audit plan, as approved by the FIL Life Audit Committee, on behalf of the Board.

Any relevant findings and recommendations are reported to the FIL Life Audit Committee and escalated to the Board as appropriate.

Management actions are tracked to resolution by Internal Audit and status is reported quarterly to the FIL Life Audit Committee.

B.6.Outsourcing

Outsourced services are monitored by the FIL Life Oversight Group. The Oversight Group, which meets monthly, is responsible for overseeing outsourced activities on behalf of the Board. It monitors outsourced service providers, using a balanced scorecard comprised of key performance indicators.

FIL Life has three key outsource relationships for critical or important operational functions or activities. The Company also works with PTL UK in respect of its membership of, and provision of secretarial services to, the Independence Governance Committee and the Fidelity Master Trust.

Table B.9:	Key Outsou	Irce Relationships
------------	------------	--------------------

Company and Delegation or Outsource Party	Delegation/Outsourced Function
FPM (UK based jurisdiction)	Provision of insurance agency and services, including: workforce management services; policy administration / record keeping; and the technology and operations to support these services.
Hannover Rück SE	Reinsurer for FIL Life's annuity book and
(EU based jurisdiction)	administrator of FIL Life's annuity book
Milliman LLP	Provider of Actuarial Function and role of Chief
(UK based jurisdiction)	Actuary

B.7. Any Other Information

B.7.1. Responsible Investment

It is the FIL Group's duty, as part of its obligations as a fund manager, to be satisfied that mutual funds and segregated accounts managed by the FIL Group only invest in companies which are managed responsibly, and which are in compliance with the legal regimes to which they are subject. This responsibility is an important element of the FIL Group's commitment to always act in the best interests of its clients.

The Company updated its Sustainable Investing Policy at the end of 2021 which commits its house default to net zero carbon emissions by 2050, and to halve these by 2030.

The Company is fully committed to improving its investment choice and developing tools to support its policyholders' investment decisions. During the year the Company expanded the range of Sustainable funds offered to its clients alongside further embedding ESG into FutureWise. Looking ahead the plans for 2022 are underway which will introduce ESG scoring, sustainability and Task Force on Climate-Related Financial Disclosures (TCFD) reporting, develop a stewardship dashboard for Trustee clients and an investment tool to improve member engagement. Further developments are on the roadmap to enhance reporting for climate impact and carbon ratings beyond 2022.

B.7.2. Climate Change

FIL Life submitted its response on 13 September 2021 to the PRA's questionnaire

on firms' progress on embedding the requirements of SS3/19. FIL Life had embedded the relevant areas of the

supervisory statement by year-end 2021 in line with the PRA's requirements. Plans are underway to further develop the governance

framework to support effective oversight by the FIL Life Board. FIL Life has also commenced work for increased disclosure in relation to climate change including development of FIL Life's own TCFD report.

B.7.3. COVID-19 Impact on Governance Arrangements

During the COVID-19 crisis the Company's Board meetings and normal governance forums continued to operate per schedule with sessions held remotely over video and conference calls.

FIL Life has remained in regular contact with the FCA and PRA and fulfilled all ad-hoc COVID-19 related information requests from its regulators. All regular financial and regulatory reporting has been delivered in a timely manner with no requested extensions to deadlines.

FPM, Hannover Rück SE and Milliman, in providing key services to FIL Life, invoked their own contingency plans and protocols.

There is no other material information relevant to the Company's system of governance.

Overview

FIL Life employs a robust process for identifying and managing its key risks including those related to climate change. Risks are managed and monitored to a risk appetite defined in the Risk Appetite Statement and approved by the Board on an annual basis. There has been no material change to the Company's risk profile during the period.

Table C.1: Key	v Risks as at 3	1 December 2021
	y misks us ut o	

Risk Type	Description	Solvency
		Capital
		Requirement
Operational Risk	Operational risk is the risk of direct or indirect loss resulting from inadequate or failed internal processes, people and systems or from external events. It includes legal risk but excludes strategic and reputational risk. It includes conduct risk, the risk that actions (or failures to act) by FIL Life or FPM and its employees have a detrimental impact on customer outcomes or undermine the integrity of (and public confidence in) financial markets or the financial services industry. The Company outsources administration operations to FPM. The operations undertaken include carrying out insurance administration and investment management services such as devising and implementing investment policy and managing allocation of investments of the Company's funds, where those funds comprise more than one underlying collective investment scheme. Under the Standard Formula, operational risk is calculated as 25% of the previous 12 months' expenses.	
Counterparty Credit Risk	Counterparty/credit risk is the risk of loss due to counterparties failing to meet all or part of their obligations. The Company has counterparty default risk exposures arising from any amounts due from the settlement agent and the placement of its funds and working capital with bank counterparties and the Fidelity Institutional Liquidity Fund plc (ILF). In respect of certain pre-July 2008 contracts and annuity business, counterparty default risk is assessed against the Company's reinsurers.	
Insurance/ Underwriting Risk	Insurance Risk is the risk to the Company posed by total potential exposure to insurance contract commitments. Potential for deviations stem from the frequency of losses, severity of losses and the correlation of losses between contracts. The Company does not have any material underwriting concentrations as it does not write new annuity business. The Company engages in unit-linked business and as the Company neither currently offers guarantees, nor writes further annuity business, Insurance risk is not deemed to be a major risk facing the business. However, the small volume of in-force annuity business does have some exposure to longevity risk.	
Market Risk	Market risk is the potential for adverse changes in the value of FIL Life's assets and liabilities resulting from changes in market variables such as interest rates, foreign exchange rates, equity, commodity and real estate prices and their implied volatilities, correlations and credit spreads. The Company is not directly exposed to material market risk. The Company writes a single line of long-term unit-linked business	

Risk Type	Description	Solvency Capital Requirement
	 where any changes in values are to the benefit of policyholders. There is no direct investment, other than the Company having a limited amount of seed capital investment for new fund launches. Market risk can arise on the seed capital investment and any exposure is managed within limits agreed by the Board. However, there is a secondary impact from market risk as the majority of the Company's fee income is based on the value of policyholders' assets and therefore may change in line with market movements. 	
Liquidity Risk	Liquidity is the availability of cash or near cash assets or credit that can be utilised to support continuing business operations. Liquidity risk relates to an entity's ability to meet its liabilities/obligations as they become due, whether such liabilities can be reasonably foreseen or otherwise stem from a risk event or series of such events. Settlements are managed for the Company by a fellow subsidiary. Liquidity risk is managed through ongoing cashflow management and forecasting, liquidity scenario stress testing, together with maintaining appropriate working capital balances and the availability of a contingency funding line with a FIL Group entity.	
Capital and Funding Risk	 The risk of FIL Life not having sufficient regulatory capital to meet relevant minimum regulatory requirements, with a reasonable margin of safety. This risk is managed through the Company's Capital Management Policy and the maintenance of a discretionary buffer over and above the minimum capital requirements. 	
Concentration Risk	 Risk concentration refers to an exposure with the potential to produce losses large enough to threaten FIL Life's health or ability to maintain its core operations. Risk concentrations arise from the size of exposures to counterparties, in particular banking and fund providers. These are kept under review, to enable the Company to take action should the risk approach tolerance limits. 	
Strategic Risk	Strategic risk is the risk associated with an inappropriate or non- performing strategy. The Board approves the strategy and oversees its execution.	-

C.1. Underwriting Risk

C.1.1. Definition

Solvency II defines underwriting risk as 'the risk of loss or of adverse change in the value of insurance liabilities, due to inadequate pricing and provisioning assumptions.'.

C.1.2. Risk Exposure, Concentration and Mitigation

FIL Life is only exposed to life underwriting risks. This exposure is not material. Since the annuity portfolio is fully reinsured and serviced by Hannover Rück SE, the exposure is treated primarily as a counterparty risk. It is considered under the Credit Risk Policy, although certain stresses are required for the purposes of the Solvency II Standard Formula calculations. For the unit-linked liabilities, risks associated with the volatility of future charges and expenses are mitigated by both the IASA and by FIL Life's ability to unilaterally terminate policies subject to a short notice period. Beyond this, FIL Life does not have any exposure to underwriting risk in the traditional sense. Consequently, FIL Life has no Chief Underwriting Officer.

The terms of the IASA limit FIL Life's exposure to pricing underwriting risk. Pricing

is tailored to each client and is dependent upon the profile of the plan at take on and projected into the future. The Underwriting Pricing Policy includes the terms on which new business is written. The Actuarial function advises on the impact on the Technical Provisions and the SCR of any material changes in the terms on which FIL Life writes new business, including the introduction of any new products.

In line with Solvency II regulations, an amount of £1.5m has been calculated in respect of the underwriting risk within the SCR.

C.1.3. Risk Sensitivity

As FIL Life's exposure to this risk is limited, there is no material sensitivity to changes in this risk.

C.1.4. Any Other Disclosure

The Company does not have any further disclosure to make in relation to its underwriting risk profile.

C.2. Market Risk

C.2.1. Definition

Solvency II defines Market risk as 'the risk of loss or of adverse change in the financial situation resulting, directly or indirectly, from fluctuations in the level and in the volatility of market prices of assets, liabilities and financial instruments.'

C.2.2. Risk Exposure, Concentration and Mitigation

Under Solvency II's Standard Formula, market risk can be divided between the following subrisks:

Interest rate risk – market risk from changes in the term structure of interest rates, or in the volatility of interest rates. FIL Life's main exposure to interest rate risk relates to interest bearing assets in the form of deposits and cash held with FIL Life's banks or other approved institutions. A very small interest rate risk exists in relation to the annuity Technical Provisions net of reinsurance with Hannover Rück SE, with the exposure being a fall in interest rates. The interest rate risk is not actively managed by FIL Life as it is not material. An inflation stress test has been applied to the closure reserve and compared to the interest rate stress with the conclusion that no additional capital is required due to the diversification between these scenarios. In line with Solvency II regulations, an amount of £2.3k (before diversification benefit) has been calculated as part of the SCR market risk for interest rate movements.

- Property risk market risk from changes in the level or in the volatility of market prices of real estate. FIL Life has no direct exposure to property risk.
- Equity risk market risk from changes in the level or in the volatility of market prices of equities. There are no guarantees of investment performance. FIL Life holds no derivatives. In line with Solvency II regulations, an amount of £1.7m (before diversification benefit) has been included within the SCR for equity market risk in relation to future charges falling, plus a further £0.6m (before diversification benefit) for equity risk on the seed capital. The effect of market movements on the value of the AUA is monitored and reported to senior management. The management group will review the risk and determine if additional monitoring or escalation to the Board is required.
- Spread risk market risk from changes in the level or in the volatility of credit spreads over the risk-free interest rate term structure. FIL Life has no direct exposure to spread risk from investments.
- Currency risk market risk from changes in the level or in the volatility of currency exchange rates. FIL Life is not directly exposed to currency rate risk. As at 31 December 2021 all cash and holdings in investments are denominated in GBP.
- Concentration risk market risk from either the lack of diversification in the asset portfolio or from large exposure to default risk by a single issuer of securities or a group of related issuers. FIL Life is

not exposed to high degrees of concentration.

Except for the annuity business, which is fully reinsured, all policyholder assets and liabilities are linked. Shareholder assets are invested mainly in a liquidity fund but may also provide seed capital for new funds.

FIL Life has direct exposure to market risk from the provision of seed capital and the investment of shareholders' funds in a liquidity fund. FIL Life also has indirect market risk exposure through the AMC on unit-linked funds.

All direct market risk on unit-linked assets lies with policyholders, except for seed capital.

FIL Life has an indirect exposure to market risk on unit-linked assets through the credit taken for future administration fees. FIL Life earns AMCs based on a fixed percentage of AUA, and movements in the value of these assets will affect the AMCs. As future profits are only projected up to the point when FIL Life is able to unilaterally terminate the liabilities, which is within twelve months for most policies, the exposure is not significant.

Seed Capital Management

FIL Life places seed capital into new funds. Market risk exists on this capital as the units seeded are owned by the shareholders and the risk is not passed over to the policyholders.

The market risk appetite is linked to the seed capital, where all seed capital exposures must consider the impact on capital and thresholds trigger remedial action. The Board has set a limit for the total value of seed capital, which constitutes the aggregate risk appetite against which total seeding is regularly monitored. This limit is agreed on an annual basis by the Board.

C.2.3. Risk Sensitivity

Although the risk is affected by the impact of changes in investment markets on the value of seed capital, the impact is not material to the Company.

C.2.4. Any Other Disclosure

The Company does not have any further disclosure to make in relation to its market risk profile.

C.3. Credit Risk

C.3.1. Definition

Solvency II defines credit risk as 'the risk of loss or of adverse change in the financial situation, resulting from fluctuations in the credit standing of issuers of securities, counterparties and any debtors to which insurance and reinsurance undertakings are exposed, in the form of counterparty default risk, or spread risk, or market risk concentrations.'

C.3.2. Risk Exposure, Concentration and Mitigation

Credit risk is assumed whenever FIL Life is exposed to loss from another party failing to honour its financial obligations to the Company, including failing to perform them in a timely manner. This includes cases in which a party is unable to fulfil its obligations due to the realisation of financial risks associated with climate change. A Credit Risk Policy and related controls are in place to manage this risk.

FIL Life is exposed to counterparty risk through its cash holdings, its receivable balances and its investment in the ILF.

The four principle counterparties to which the Company is exposed are:

Fund Partners (Reinsurers and Others)

Fund partners, including reinsurers, present a credit risk if they fail to fulfil a financial obligation to pay FIL Life upon submission of a valid claim. The risk of default is generally borne by policyholders, however, in the case of pre-July 2008 policies where the burden is less certain, the risk is assessed on a regular basis and monitored by the Board. Exposures also arise during scheme transitions, where funds are moved from one fund provider to another. These can be sizeable, resulting in short-term increases in exposure.

The risk of Hannover Rück SE's default, which would leave FIL Life liable to meet the annuity payments until another provider could be sourced, has been considered. Business volumes are actively managed and monitored by FIL Life. There have been no new annuities since July 2010. The service performance and credit rating of Hannover Rück SE are also monitored regularly.

Banks and Liquidity Funds

The Company may be exposed to the default of FIL Life's banking and liquidity fund counterparties where there are corporate cash balances held.

FIL Group Companies

FIL Life is reliant upon FPM for the provision of services and the management of credit risks in respect of management fee collection. FRS performs specific services for FIL Life in relation to pension cash withdrawals. Counterparty risk also exists with FASL through its provision of settlement agent services.

Counterparty and credit risk are managed against agreed financial limits in accordance with the FIL Life Credit Risk Policy and are monitored and reported to senior management and the Board of Directors on a quarterly basis.

FIL Life performs an assessment of the risk profile of a counterparty prior to taking on a credit exposure. The factors to be considered will vary according to both the type of credit and the counterparty being considered. Only approved counterparties may be dealt with.

External credit ratings are monitored. An approved counterparty is one that is assigned an external rating of BBB+ or higher or a Dun & Bradstreet risk indicator of 3 or better. Cash balances or deposits are only placed with approved relationship banks or liquidity funds. FIL Life undertakes ongoing monitoring of the credit quality of the counterparty and an assessment of the claims payment ability where the counterparty is a reinsurer.

In the event of any counterparty achieving a credit rating below investment grade or a banking partner no longer being on the FIL approved list, the FIL Life business will convene a meeting with representatives from Risk, Finance, Corporate Treasury and Legal. The attendees will assess an exception to policy, or, in the event of a banking partner, Treasury will suspend deposit placements immediately, pending further analysis and guidance from senior management. Decisions are subject to approval by the FIL Life CEO, who will notify the Board. The WIIOG is responsible for monitoring fund partners and determining what, if any, actions should be

undertaken where a fund partner is rated below the policy minimum.

Counterparty creditworthiness is monitored on a regular basis and, where appropriate, additional mitigants, such as charges over assets and assurance on segregation of funds, are applied.

A credit risk exposure report is produced monthly for the FIL Life Oversight Group and submitted to the FIL Life Board quarterly which provides information regarding the Company's counterparties, their credit ratings, size of the exposures, limit values and any changes to counterparty credit ratings during the period under review.

In line with Solvency II regulations, an amount of £5.9m (before diversification benefit) has been calculated within the SCR counterparty risk for type 1 exposures (banks and reinsurance counterparties) and £2.1m (before diversification benefits) has been calculated for type 2 exposures (intermediaries and other Group firms). The full SCR is set out in E.2, together with the prior year's requirement.

C.3.3. Risk Sensitivity

The Company is exposed to counterparty credit risk through indebtedness from outstanding settlement balances on certain policies issued prior to July 2008, as well as amounts held with banking institutions. Pillar 1 reserves are held against this risk and a number of scenarios are assessed in the ORSA for reductions in credit ratings.

C.3.4. Any Other Disclosure

The Company does not have any further disclosure to make in relation to its credit risk profile.

C.4. Liquidity Risk

C.4.1. Definition

Solvency II defines liquidity risk as 'the risk that insurance and reinsurance undertakings are unable to realise investments and other assets in order to settle their financial obligations when they fall due.'

C.4.2. Risk Exposure, Concentration and Mitigation

Liquidity risk for FIL Life is that it will encounter difficulties obtaining funds to meet

commitments associated with financial and other liabilities.

All policyholder assets can be readily liquidated. The liquidity risk relating to the redemption of policyholder assets is minimal, as the proceeds will be provided by sale of the underlying assets. Any deferment of sale proceeds can be matched by deferring payment to policyholders as per the policy contracts. Detailed investment and disinvestment policies and guidelines are in place and updated periodically.

Liquidity requirements arising from significant client transitions are carefully monitored against risk appetite. Settlement liquidity risk rests with the Company's settlement agent, FASL.

The majority of FIL Life's capital is held within the ILF. This investment has a rating of Aaamf (Moody's) and AAAm (S&P). It is liquid and readily realisable, with same day settlement for sterling instructions placed prior to 1.30 pm London time.

Liquidity Risk is continually monitored and is reported to senior management in Finance and FHL management monthly. Forecast of significant liquidity positions are distributed to senior management and the wider business on a weekly basis. Reports are provided regularly to FIL Life senior management and to the Board of Directors on a quarterly basis.

C.4.3. Risk Sensitivity

Liquidity risk changes according to the amount of transition activity. For example, default investment strategies changed in a number of schemes, resulting in large fund movements. As noted, primary exposure for such liquidity risk is borne by FASL.

C.4.4. Any Other Disclosure

The Company does not have any further disclosure to make in relation to its liquidity risk profile.

C.5. Operational Risk

C.5.1. Definition

Solvency II defines operational risk as 'the risk of loss arising from inadequate or failed internal processes, personnel or systems, or from external events. These risks take into account the potential for climate change related risk drivers to impact them.'

C.5.2. Risk Exposure, Concentration and Mitigation

Operational risk is FIL Life's largest risk for which regulatory capital is held under the Solvency II formula.

For FIL Life, operational risk arises in FPM as service provider from the people, systems and processes through which that company operates. The IASA indemnifies FIL Life against any errors attributable to FPM. As a result, this removes the majority of the operational risk to which an insurer like FIL Life might otherwise be exposed.

Operational risk includes risks related to operational delivery, business process disruption, information security and cyberresilience, legal risk, regulatory compliance, financial crime, record and data management and financial reporting.

C.5.2.1. Duties to Customers

Operational risk also includes Duties to Customer risks. These relate to a wide range of risks, including pricing and costs, disclosures, complaint handling, marketing, and product design and management. They are underpinned by good conduct which, when embedded throughout the business, results in a number of benefits, including:

- Strengthening of customer trust and loyalty through decision-making that has customer interests at heart;
- Products that meet customers' needs and provide simple and transparent pricing structures;
- Good behaviour and integrity in market conduct reinforces confidence in the financial system;
- Fewer issues, events and complaints, leading to improved customer experience and operational efficiencies; and
- Positive impact on shareholder value and effectiveness of the organisation.

C.5.2.2. Conduct Risk

Conduct touches every aspect of the FIL Life business and all other FIL Group companies. By its nature, it is behavioural and therefore relies on a culture that ensures that everyone does the right thing at all times.

FIL Group, including FIL Life, continually looks for opportunities to strengthen its culture and focus on client outcomes and has always managed conduct risk as an integral part of the business. Conduct risk forms an important element of any assessment of new products and initiatives. The Board receives regular risk updates on the topic and monitors the performance of FIL Life and its service providers. Risk appetite metrics have been developed as part of the group-wide Risk Management Framework.

C.5.2.3. Operational Resilience

Operational Resilience is the embedding of capabilities, processes, behaviours and systems which allows an organisation to prevent or respond to, recover and learn from major operational disruptions. As key services are provided by FPM, the Company has been monitoring activity to demonstrate resiliency, including mapping important business services are mapped out with specific impact tolerances applied dependent upon the disruption scenario. This allows FIL Life to evidence how the business is operating within these impact tolerances and to set appropriate monitoring to ensure that business activities remain resilient.

C.5.2.4.Cyber Resilience

FIL Group is committed to the protection of its client and customer details, along with its own information and data. There is a comprehensive framework of protection in place with security policies, standards and procedures which are executed to protect customers from threats and frauds. A dedicated Information Security and Technology Risk team assesses security risks and address threats on a continuous basis to ensure the confidentiality, integrity and availability of our information systems and data. FIL Group has a dedicated Cyber Defense Operations (CDO) team, whose core focus is Cyber breach prevention, detection and response. The mission of the CDO is to develop intelligence-led, an proactive cybersecurity response to defend the FIL Group and its assets from known and unknown cyber threats and to reduce risk and impact to the business.

C.5.2.5. Mitigation

The IASA indemnifies FIL Life against all operational risks except risks for gross negligence by the Company, or any of its officers or employees, any breach of trust by FIL Life or its officers or employees or any failure by FIL Life to comply with the terms of the IASA or any law or regulation. These risks are overseen by the Board and reviewed each quarter.

A holistic view of FIL Life's financial and nonfinancial risks, including operational risks, is discussed at Board level on a quarterly basis.

In addition, risk tolerances are set for operational risk based on a residual financial impact level. Prior to breaching any of the levels defined, remedial actions will be triggered.

In line with Solvency II regulations, an amount of £16.0m has been calculated within the SCR for operational risk.

C.5.3. Risk Sensitivity

The indemnity provided under the terms of the IASA with FPM mean that FIL Life is not exposed to fluctuations in this risk. The operational risk component of the Solvency II Standard Formula is based on, and therefore changes with, annual expenditure.

C.5.4. Any Other Disclosure

The Company does not have any further disclosure to make in relation to its operational risk profile.

C.6. Other Material Risks

C.6.1. Capital and Funding Risk

Capital and Funding risk is defined as the risk of FIL Life not having sufficient regulatory capital to meet relevant regulatory requirements, with a reasonable margin of safety.

The Company has adopted a Capital Management Policy, which includes a discretionary buffer above the greater of the SCR and ORSA requirements. The Board is responsible for determining the size of the buffer as appropriate to the circumstances of the Company at the time, and any changes anticipated in the future. The discretionary buffer is subject to ongoing review by the Chief Finance Function holder and an annual review by the Board.

The SCR and the solvency ratio are estimated daily and presented to senior management monthly. A new SCR is calculated quarterly and presented to the Board.

For most of its reinsurance counterparties, FIL Life is reliant on their solvency capital ratios as these are not independently rated. There is a capital risk if one of these counterparties were to have a lower solvency capital ratio than had been previously advised.

C.6.2. Risk Concentrations

Concentration risk can be defined as the overall spread of a company's assets and outstanding accounts over the number or variety of debtors. The financial and counterparty risks are largely mitigated through legal agreements and are considered above. The main risk from concentration risk is the impact, in terms of resource effort and reputation, should a large fund partner default. There is also a risk from the service provision by FPM.

FIL Life's assets can be split into the following categories:

- Balances with credit institutions
- Other debtors

Under Solvency II these assets are admissible, however, appropriate reserves need to be maintained against the asset based upon its risk. As noted under counterparty risk, the counterparty exposure is monitored daily and forms part of the daily estimate of the SCR and free assets.

The concentration risk for each reinsurer is reported monthly to senior management and quarterly to the Board.

The Board accepts that there is some concentration risk with BlackRock Life by virtue of the value of AUA invested in BlackRock funds. This is an accepted business strategy and is reflected in the Company's Standard Formula counterparty default risk capital requirements. The solvency ratio of BlackRock Life, together with a strong focus on the level of AUA, forms part of a suite of KRIs which are regularly assessed and shared with the Board.

FIL Life mitigates risks through Hannover Rück SE annuity reinsurance and the IASA outsourcing agreement with FPM, as previously stated. No derivatives are used as risk mitigation techniques. The reinsurance treaty with Hannover Rück SE is not considered material in view of the absolute and relative size of this business. The rating of the counterparty is monitored regularly.

Reinsurance is allowed for in the SCR calculation since it mitigates FIL Life's longevity risk. There is no material allowance for any financial mitigation techniques or future management actions in the SCR calculation.

The reinsurance treaties with the fund partners are not traditional reinsurance treaties. These are investment contracts only, chosen by the policyholder and are used as an investment vehicle. In most respects there is no difference between these investments and any similar investment, for example an Open-ended Investment Company (OEIC). The investment risk remains at all times with the policyholder and not the Company. Except for a small part of the book, the counterparty risk also lies with the policyholder. For those policies where it is not certain who retains the counterparty risk, a reserve is included within the SCR and calculated according to the Delegated Regulation (EU) 2015/35.

C.6.3. Strategic Risk

Strategic Risk is defined as the risk of the Company not meeting its strategic business objectives which could affect its long-term positioning and performance.

FIL Life manages a range of strategic risks, including risks relating to clients, pricing, distribution, competition, regulation and infrastructure. It uses risk management tools such as scenario analysis, stress testing and wind-down analysis to understand the scale and impact of each risk and to test implementation plans in place.

The strategy for FIL Life is defined based on a 5-year time horizon. It is underpinned by clearly articulated objectives and supported by qualitative and quantitative measures.

Strategic Risk is directly managed by the Board and the CEO of FIL Life. The Board has overall responsibility for issues of strategy and business risk management pertaining to the business activities of FIL Life. The Board approves the strategy and/or material changes in the same and will receive such information to monitor performance against the strategic goals of the business.

A strategy day is held every year with the Board and relevant business stakeholders to assess client needs and experience, the competitive environment, as well as threats from internal and external market events, and how these may impact the current strategy and financial position as assessed through the ORSA process.

C.7. Any Other Information

C.7.1. Stress and Scenario Testing

The outcome of stress testing and sensitivity analysis for material events is completed as part of the ORSA and business planning process as described in B.3.10.

Scenario analysis - The ORSA capital requirement is derived through prescribing 1-in-200-year level shocks to capital-bearing risks and aggregating the resulting Own Funds impacts. The capital requirement is aggregated assuming no diversification and compared to capital resources.

Stress tests - Stress tests are concluded separately to explore potential threats to the business over the 5-year planning period, incorporating both plausible, single factor stresses and more severe multi-factor scenarios. They are determined by senior stakeholders and subject matter experts. A loss scenario is developed on the possible outcomes of those risks with a financial impact after controls and mitigations have been considered.

The individual stress tests are combined to create a very extreme stressed result and compared to the internal and regulatory capital requirements.

The stress testing projections show that FIL Life will meet its capital requirements in all but

the very extreme scenarios which are considered to be beyond the 1-in-200 confidence interval.

C.7.2. Actions in response to adverse events

In response to adverse events, FIL Life may take a number of actions to protect the interests of policyholders in a fund, for example, suspend trading or pricing, defer dealing or diverge from the stated investment policy. These practices would only be used to the minimum extent possible. FIL Life retains the discretion as to whether or not, and if so how, to implement these measures.

C.7.3. COVID-19 Impact on the Risk Profile

There has been no material change to FIL Life's risk profile as a result of the COVID-19 pandemic. The Company's business continuity management and operational resilience have ensured neither disruption to, nor degradation of, FIL Life's services to clients. The Company does, however, recognise that there may be an increased likelihood of emerging risks and vulnerabilities from continuation of the pandemic. FIL Life's suppliers are heavily reliant on working from home strategies requiring robust technology networks and staff availability. The increased pace of digitalisation for certain processes forced by COVID-19 may result in increased exposure in the supply chain to risks associated with fraud and data management. As part of FIL Life's routine dialogue with its clients, the Company successfully identified and managed the impact from the small number of clients that did scale back their business. Overall this had a limited impact with many of these clients now re-hiring as the economy recovers. FIL Life recognises that the longer-term economic impact of the pandemic remains unknown. The Company's adopts a forward-looking ORSA risk assessment and will take into account emerging risks as appropriate.

There is no other material information relevant to the Company's risk profile.

D. Valuation for Solvency Purposes

D.1. Assets

D.1.1. Valuation, Methodology and Assumptions

FIL Life's assets are primarily those held to back the unit-linked liabilities, with the surplus held as cash or similarly liquid investments.

Table D.1: Breakdown of Material Assets
by Solvency II Value

Classes of Material Assets	31 Dec 2021 £'000	31 Dec 2020 £'000
Investments (other than assets held for index/unit-linked funds)	110,213	98,723
Assets held for index-linked and unit-linked contracts	24,767,207	21,907,159
Reinsurance Recoverables	17,356,560	14,860,183
Of which relates to fixed annuity liabilities	6,848	7,897
Of which relates to inflation-linked annuity liabilities	3,773	4,138
Of which relates to unit-linked liabilities	17,345,939	14,848,148
Deferred tax asset	256	-
Receivables (trade not insurance)	2,024	842
Cash and cash equivalents	20,416	23,866
Any other assets, not elsewhere shown	8,348	2,419
Total Assets	42,265,024	36,893,192

All assets are held at market value or expected realisation value, if more appropriate. All policyholder investments are in regulated collective investment schemes. All of these are priced on a daily basis.

The assets are stated at either market value, in accordance with Financial Reporting Standard 102, or nominal value, in the case of cash deposits. The methodology for valuing and recognising these assets is therefore, not expected to change in the foreseeable future. The valuation methodology and assumptions for these assets, including reasons for aggregation, are summarised below.

D.1.1.1.Investments: Other than Assets Held for Unit-linked Funds

These represent listed investments in quoted liquidity funds. The assets are stated at market value using quoted market prices in active markets or expected realisable value, in the case of cash deposits. The amounts held in the liquidity funds have increased mainly due to timing differences on premium receipts awaiting settlement and other timing differences.

There are no differences in valuation basis between FRS102 and Solvency II.

D.1.1.2. Assets Held for Index-linked and Unit-linked Contracts

Assets held for unit-linked funds are all forms of publicly-available collective investment schemes, primarily UCITS (Undertakings for Collective Investment in Transferable Securities), and are stated at the market value provided by the fund managers.

The received prices are reviewed against agreed tolerances for daily movements. A Service Level Agreement (SLA) is agreed with each fund manager for timeliness and accuracy of pricing data and these are regularly followed up with meetings and questionnaires to assess the quality of the prices and other data received.

D.1.1.3. Reinsurance Recoverables from Annuity Liabilities

This represents the value to FIL Life of the reinsurance treaty with Hannover Rück SE which covers FIL Life's fixed annuity liabilities. It has been calculated using consistent methodology and assumptions as the corresponding Technical Provisions. Full details about the valuation of this asset are provided in D.2.

D.1.1.4.Reinsurance Recoverables from Unit-linked Liabilities

The Reinsurance Recoverable Asset relates to fund partners and is the AUA for those unitlinked policies where the policyholder and/or scheme has chosen to invest with a fund partner. This is stated at market value. Full details are in D.2.

D.1.1.5. Deferred Tax Asset

Deferred tax assets are recognised to the extent that it is probable that future taxable profits will be available against which temporary differences can be utilised. Deferred taxation is measured on an undiscounted basis at the tax rates that are expected to apply in the periods in which timing differences reverse, based on tax rates and laws enacted or substantively enacted at the balance sheet date.

There are differences in valuation basis between FRS 102 and Solvency II relating to the change in the value of deferred tax, caused by the impact of adjustments made to balance sheet items in compliance with Solvency II regulations. The largest impact arises from the revaluation of technical provisions.

D.1.1.6.Receivables (Trade not Insurance) and any Other Assets, not Elsewhere Shown

Receivables and other assets, such as debtors, are included at market value

D.1.1.7. Cash and Cash Equivalents

Cash and cash equivalents represent cash at bank and are valued market value or at amortised cost. This is a good proxy for market value due to the short-term nature of the assets.

D.1.1.8.Other Assets

Other assets consist of taxation recoverable. There are no intangible assets in the balance sheet.

D.1.2. Reconciliation to Financial Statements

The valuation bases between statutory accounts and Solvency II are consistent for certain asset classes, such as financial investments, but there are presentational and valuation differences, most notably on reinsurance and gross technical provisions. The methodologies used in these valuations are consistent with those used in previous reports.

Table D.2: Reconciliation to Financial Statements

	31 Dec 2021 £'m
Net Assets	62,292
VIF (Value in Force business)	4,885

Master Trust Ring-Fenced Account	(1,275)
Deferred Tax on Technical	(225)
Provisions	
Risk Margin	(3,532)
Own Funds per Solvency II	62,145

D.2. Technical Provisions

D.2.1. Valuation, Methodology and Assumptions

There are three components of the Technical Provisions for FIL Life. These are:

- the Unit Liability
- the Best Estimate Liability (BEL)
- the Risk Margin (RM)

Table D.3: Technical Provisions as per QRT
S.02.01 & S.12.01 Comparison

Technical Provisions	31 Dec 2021 £'m	31 Dec 2020 £'m
Technical	42.113,146	36,754,394
Provisions		
BEL	5.809	7,958
Risk Margin	3.761	3,629
Gross	42.122.716	36,765,981
Technical		
Provisions		

Contracts classified as investment business for UK GAAP are valued using a fair value principle whereas Solvency II uses a discounted cash flow methodology. Where a liability can be replicated using financial instruments, for which a reliable market value is available, the value of the Technical Provisions for that liability is determined as the market value.

Otherwise the value of Technical Provisions equals the sum of the BEL and the RM.

The BEL is the expected present value of the probability-weighted average of future cash-flows, using a relevant risk-free interest rate term structure.

The RM is the cost of holding the SCR over the lifetime of the business. The cost of capital rate is set in the Solvency II Delegated Regulation to be 6% p.a. Under Solvency II, the Technical Provisions only reflect insurance liabilities for business inforce at the valuation date, and not any future insurance business. Since future contributions on pensions policies are discretionary, these are treated as future new insurance business and are excluded when valuing the liabilities.

The policies written by FIL Life fall into two main categories:

- Unit-linked pension policies
- Index-linked and fixed annuities

Within the unit-linked pension policies there are Section 32 (S32) unit-linked policies, which are non-cancellable by the Company. All other unit-linked policies can be cancelled by the Company after having given relevant notice. The S32 policies amount to 7.2% of unit-linked policies or 5.5% of gross AUA.

For the purpose of reporting QRT S.12.01 (Life and Heath SLT Technical Provisions), we have classified the annuity contracts as "Contracts with options and guarantees". These contracts have guarantees on minimum terms of payments, spouse benefits and index-linked increases, but no options.

D.2.2. Unit-linked Liabilities

FIL Life's liabilities are predominantly unitlinked pension policies held by individuals and institutional clients.

The unit-linked liability is £42,113,146 (2020: £36,754,794).

The unit liabilities are equal to the value of units allocated to policyholders and are matched by corresponding unit-linked assets held on behalf of policyholders. The value of units is calculated as the price per unit multiplied by the number of units. These are calculated by the policyholder administration system.

Approximately 42% of FIL Life's unit-linked liabilities are invested in the funds of other insurance companies, via reinsurance treaties. These are insurance companies domiciled in the UK and regulated by the PRA. In the unlikely event of a fund partner failing to honour its obligations under these reinsurance treaties, any loss would be passed onto policyholders under the terms of the policy. The only exception is a subset of policies written prior to 2008. The wording in these policies did not provide sufficient clarity on who bore responsibility in the case of a default event. As a result, FIL Life holds a reserve against counterparty default risk for these policies.

D.2.3. Unit-linked Best Estimate Liability

The unit-linked BEL is £42,108,261 (2020: £36,750,932).

For the unit-linked business, the BEL is the market value of the AUA, less the value inforce (VIF) of the business. The VIF is calculated as the present value of future AMC income, less future charges and expenses. The VIF only allows for future cashflows on the contracts up to the date at which FIL Life can terminate the business.

The Reinsurance Recoverable Asset for the policies invested with fund partners is also the market value of the AUA with no adjustment for VIF, since the charges received by FIL Life are received net of the reinsurer's share.

The discount rates and investment returns used are those provided by the PRA as at 31 December 2021 as reduced by the average AMC on the funds. These are based on market swap rates. No adjustment has been made for any of the matching adjustment, volatility adjustment, or the transitional measure on risk-free interest rates.

The key assumptions in calculating the VIF are:

- The projection of future administration charges, less expenses, continues until the first point at which the Company may unilaterally terminate the contracts, after serving relevant notice. This period of notice is assumed to be 12 months, except for S32 policies. For the S32 policies, the projections continue until the retirement the planned date of assuming no further policyholder, contributions. These assumptions are unchanged from the previous reporting period valuation.
- The calculation of the VIF takes account of the expected lapse and mortality experience of the business. The assumed

lapse rates are based on past experience and expert opinion. For the S32 policies a lapse assumption of 5.5% (2020: 5.5%) has been assumed, which is the historical average of lapses. For other types of policies, the assumed lapse rates are between 4.5% and 15.0% (2020: 4.55% and 12.5%) depending on recent actual experience.

- All unit-linked policyholders are assumed to retire once they reach age 70.
- Mortality base mortality assumptions are 100% of the PMA16 tables for males and 100% of the PFA16 table for females (2020: 100% of PMA08 and PFA08
- Expenses are subject to the terms specified under the IASA.

D.2.4. Annuity Liabilities

FIL Life has a small portfolio of GBP denominated single and joint life annuity policies, all of which are currently in-payment.

Annuities are now closed to new business and no new policies have been written since July 2010. The payments on some of these policies are linked to inflation, either the Retail Price Index (RPI) or Limited Price Index (LPI), with the remainder either having fixed percentage increases or no increases. The entire portfolio is fully reinsured to, and administered by Hannover Rück SE.

The net impact of the stress tests relating to the annuity portfolio is shown below.

Table D.4: Annuity Portfolio Stress Tests

Stress Tests	31 Dec 2021
	£'000
Interest Rates Up	13
Interest Rates Down	4
Longevity Stress	15

The annuity liability is £10.7m (2020: £12.1m).

D.2.5. Annuity Best Estimate Liability

For the annuity liabilities, the BEL and the Reinsurance Recoverable Asset have been valued in full, using a per-policy, cash flow projection methodology and using best estimate assumptions for mortality/longevity. The discount rates used are those provided by the PRA as at 31 December 2021. No allowance has been made for the matching adjustment, volatility adjustment or the transitional measure on interest rates. Nor is an allowance made for expenses, since the administration is the responsibility of Hannover Rück SE.

All overhead expenses for the annuity policies are covered by the IASA with FPM. FIL Life's assets include a corresponding Reinsurance Recoverable Asset in respect of the Hannover Rück SE reinsurance. This differs from the gross BEL only in the allowance for Hannover Rück SE to default. This allowance is based on industry standard counterparty default assumptions.

Mortality is the only demographic assumption relevant to the annuity BEL. This assumption can be decomposed into the base rates i.e. current mortality and projected longevity improvements.. The assumptions are as follows:

- The base mortality assumptions are set as 99% of PMA16 and 98% of PFA16 for males and females respectively.
- The longevity improvements assumptions are the latest provided by the actuarial profession, known as the 2020 Continuous Mortality Investigation (CMI) core mortality projections model. This model has been parameterised with longterm rates of 1.5% and 1.5% for mortality improvements for males and females respectively (June 2020: 1.5% and 1.4%). All parameters are otherwise as per the "Core" parameterisation.
- The inflation assumption used is the UK Government implied inflation term structure as at 31 December 2021, subject to the 5% limit for LPI policies, which is provided by the Bank of England.
- The corresponding Reinsurance Recoverable Asset for these liabilities has been calculated in an identical manner and using the same assumptions, with the addition that each reinsurance cashflow includes an allowance for the cumulative probability of default and loss-

given-default for Hannover Rück SE. The probability of default assumption is based on those provided by the PRA for use within the matching adjustment calculations.

- These term dependent rates vary by credit rating. As at 25 February 2022, Hannover Rück SE was rated AA- by S&P, which is unchanged from last year and corresponds to credit quality step 1.
- The loss-given-default is assumed to be 50% as per the requirements of the Standard Formula counterparty default calculation.

D.2.6. Master Trust Guarantee and Ring-Fenced Account

FIL Life provides a guarantee to the Fidelity Master Trust under a financial reserving requirement. An amount of £1.3m has been deposited in a ring-fenced bank account for use by the trustees of the Master Trust, in the event that the Company is unable to pay the costs of the Master Trust.

D.2.7. Deferred Tax on Technical Provisions

Deferred tax is provided on the net amount of the VIF, less the RM at the prevailing rate of tax.

D.2.8. Risk Margin

The RM is £3.76m as at 31 December 2021 (2020: £3.629m) . The increase in the RM is mainly driven by a slower projected run-off of the BEL over time, coupled with the change in therisk-free interest rates.

The RM component of the liabilities reflects the cost of holding capital against current and future non-market risk capital requirements. The RM is calculated based on the SCR for non-hedgeable risks over the future lifetime of the obligations. The projection of the SCR for in-force contracts is the key input to this calculation. The RM is calculated at a total portfolio level rather than at an individual policy level. The RM is calculated using the cost of capital approach set out in the Solvency II Directive.

The RM calculation forecasts each future nonmarket SCR for the lifetime of the liabilities, applying a 6% cost of capital as prescribed in regulation, and discounting the result back to the valuation date using the relevant PRA risk-free interest rate. This approach is unchanged and is consistent with Method 1 in the hierarchy of methods for the calculation of the RM described in Guideline 62 of the EIOPA Guidelines on the Valuation of Technical Provisions.

As previously stated, the majority of FIL Life's unit-linked policies may be unilaterally terminated within 12 months. For the remaining policies, the two main non-market risks under the SCRs are counterparty default risk and operational risk.

The future counterparty default risk is calculated by projecting the future AUA for those policies and applying a fixed ratio based on current AUA for policies with counterparty default risk compared to the current counterparty default risk SCR.

The future operational risk is calculated by projecting the future AUA for FIL Life's unitlinked liabilities, which will predominantly be S32 policies after one year, and assuming the current level of operational risk runs-off accordingly.

The future risks on the annuity policies are assumed to be proportional to future policy counts.

Table D.5: Products, No. of Annuity Policies/No. of Scheme Members and Solvency II Results as at
31 December 2021

Product	Line of Business	No. of Policies/ Schemes	Gross BEL £'000	Reinsurance Recoverable £'000	Net BEL £'000	Net BEL 2020 £'000
Linked Annuities	Index-linked and Unit-linked Insurance	378	3,800	3,773	27	33
Fixed Annuities	Other Life Insurance	608	6,894	6,848	46	61
Total Annuities		986	10,694	10,621	73	94
Individual Pensions	Index-linked and Unit-linked Insurance	342,730	13,276,310	2,994,971	10,281,309	9,046,046
Group Money Purchase Pensions	Index-linked and Unit-linked Insurance	274,583	12,433,972	4,225,822	8,208,150	7,261,105
Trustee Investment Plan	Index-linked and Unit-linked Insurance	41	16,402,864	10,125,146	6,277,718	5,599,495
Value in Force Business	Index-linked and unit-linked Insurance		(4,885)		(4,885)	(3,862)
Total Unit-linked	Index-linked and Unit-linked Insurance	617,354	42,108,261	17,345,939	24,762,322	21,902,784
Risk Margin	Annuities Unit-linked		230 3,532		230 3,532	295 3,334
Total Risk Margir	1		3,762		3,762	3,629
Total		618,340	42,122,717	17,356,560	24,766,157	21,906,507

D.2.9. Material Changes to the Calculation of the Technical Provisions

There have been no material changes to the calculation of the technical provisions.

D.2.10. Reinsurance Recoverables and Special Purpose Vehicles

There are no Special Purpose Vehicles. FIL Life has reinsurance arrangements covering both the unit-linked and annuity liabilities. In both cases, the Reinsurance Recoverable Asset is valued using assumptions and methodology that are identical to the corresponding BEL, except for any counterparty default assumptions. Please refer to Section D.2.1 for details of the calculation.

D.2.11. Alternative Methods for Valuation

There is no alternative valuation method used.

D.2.12. Material Uncertainties

There are no material uncertainties relating to FIL Life's valuation.

D.2.13. Uncertainty associated with the Value of the Technical Provisions

The methodology employed is proportionate to the nature, scale and complexity of the risks accepted by the business.

The only simplification employed by FIL Life relates to the valuation of the unit-linked liabilities. Specifically, no credit has been taken for the present value of future charges expected to be earned after the first point at which FIL Life has the contractual right to terminate the policies. The Company has performed calculations that show that extending the projection period to retirement for all unit-linked policies does not understate the Technical Provisions or lead to an underestimation of the risk, and that the simplification is therefore consistent with the Solvency II rules on proportionality.

The Chief Actuary has evaluated the contract boundaries simplification in light of the requirements of Article 56 of the Delegated Regulation and does not believe that an error is introduced by the use of this proportionate method.

For the reinsured unit-linked liabilities, the best estimate Reinsurance Recoverable Asset makes no allowance for the expected reinsurance default on materiality grounds.

The methodology for calculating the RM is a simplification in line with Article 58 of the Level 2 Delegated Acts Method 1 described in the Level 3 Guidance on Technical Provisions.

Excluding the assumptions underlying the projection of the RM, the only discretionary assumptions in FIL Life's valuation are the retirement age and mortality for unit-linked business and the mortality, counterparty default and inflation rate assumptions relating to the annuity portfolio. These have been set using industry standard assumptions, because there are insufficient policies to facilitate an analysis of FIL Life's own portfolio. The lapse assumptions for unitlinked business have been set using an analysis of historic claims and expert opinion.

There are no material deficiencies in the data used for the Technical Provisions.

D.2.14. Reconciliation to Financial Statements

The accounting policies are consistent between the Financial Statements (Financial Reporting Standard 102). Assets and liability values are the same in both except for the inclusion of the VIF of £4.9m (2021: £3.9m), and the RM on the unit-linked business of £3.53m (2020: £3.33m). The annuity liabilities are calculated gross of reinsurance on a Solvency II basis, with a separate reinsurance asset then included on the asset side of the Solvency II balance sheet.

D.3. Other Liabilities

D.3.1. Valuation, Methodology and Assumptions

Other financial liabilities and payables are £80.2m at 31 December 2021.

Components of other liabilities are shown in table D.6. These amounts are based on a market consistent valuation and consistent with values included in the financial statements. Aggregation is not used in the calculation of other liabilities.

The same valuation basis, methods and assumptions, where relevant, are used for the Company's Financial Statements, as are used for Solvency II reporting purposes, with the exception of the inclusion of deferred tax on the difference between the VIF and the risk margin.

Other financial liabilities and payables, such as premiums received in advance and general creditors are included at expected settlement value.

Other Liabilities	31 Dec 2021 £'m	31 Dec 2020 £'m
Premiums Received (due to be invested/ awaiting settlement)	56.9	42.3
Payable to Group Companies	3.7	2.2
Claims Outstanding	19.4	23.2
Deferred Tax Liability (see D.2.7)	0.2	0.1
Total Other Liabilities	80.2	67.8

Table D.6: Other Liabilities

There are no contingent liabilities or material provisions in the Financial Statements.

FIL Life has no lease arrangements.

As outlined in B.1.7 staff are employed by other FIL Group companies. The expenses in relation to these employees are recharged on a cost plus 5% basis and are included in Administrative expenses. There is no defined benefit plan.

D.4. Any Other Information

The Solvency position has remained stable for FIL Life despite COVID-19 and the Ukraine crisis. Market movements to date, although volatile, have been less severe than the 40% market shock stress test scenario considered within the Company's ORSA. FIL Life remains profitable and the capital ratio is largely unaffected by the increase in financial markets due to the following reasons:

- FIL Life's expenses are based on income earned from funds and will therefore reduce when markets fall, decreasing expenditure-based requirements.
- The market value of pre-2008 assets reduce as markets fall. This decreases FIL Life's counterparty risk.
- FPM is part of the FHL Group which has a significant capital buffer. FIL Ltd, the ultimate parent company of FIL Life and FPM, is also sufficiently capitalised. There are no current concerns of FPM failing to meet its commitments under the IASA.

There is no other material information relevant to the Company's valuation for solvency purposes.

E. Capital Management

E.1. Own Funds

E.1.1. Capital Management Policy

The objectives of the Company's capital management policy are twofold. Firstly, it aims to ensure that capital continues to be adequate to maintain the safety and stability of FIL Life, assuring a high level of confidence in the Company. Secondly, it aims to ensure that capital is practical and not so high that a reasonable rate of return is difficult to achieve.

It is the policy of FIL Life to maintain sufficient capital to readily absorb its material risks, based on current volumes of business and any new business expected to be written over the next year. Under normal circumstances, the Company will maintain a capital buffer in excess of its calculated SCR, the amount of which is determined in accordance with the Company's Risk Appetite.

Current levels of solvency coverage are monitored closely against both 'hard' or set limits and 'soft' or trigger levels which have been determined by the Board. Once these limits are breached a set of agreed actions will be undertaken to address the breach.

FIL Life matches policyholders' unit-linked funds with the underlying assets.

There have been no changes in the objectives, policies or processes over the reporting period.

E.1.2. Management of Own Funds

The Own Funds are managed to be in a "risk free" environment, such that they have low liquidity and market risk. FIL Life manages this objective by keeping the Own Funds that are not used on a day to day basis in the Fidelity Institutional Liquidity Fund plc (ILF), which is AAA rated. Funds maintained outside of the ILF are placed with approved FIL Group counterparties.

It is the Board's intention that the Company will maintain Own Funds of no less than 122% of the Company's Pillar 1 SCR and the capital requirement calculated under the ORSA. The Board actively monitors this position on a regular basis, taking into consideration the time horizon used for the Company's business planning, which is 5 years.

The quality of Own Funds is continuously monitored to ensure that sufficient eligible Own Funds are maintained at all times. The Company has determined a list of actions which it could undertake in order to address any concerns which may arise in respect of the quantity or quality of Own Funds.

E.1.3. Components of Own Funds

The Company's Own Funds are all Tier 1 capital in accordance with the guidelines on loss absorption and repayment of capital and dividends. These are materially free from any liens and encumbrances.

Table E.1: Breakdown of Solvency II OwnFunds as at per QRT S.23.01

Own Funds	31 Dec 2021 £'000	31 Dec 2020 £'000
Ordinary Share of £1 each, issued and full paid up	12,000	12,000
Other Reserves	50,145	47,388
Total Own Funds	62,145	59,388

E.1.4. Reconciliation to Financial Statements

The financial statements are prepared under UK GAAP (Financial Reporting Standards 102 & 103) accounting standards, whilst the Solvency II balance sheet is prepared in accordance with the Solvency II directive and associated regulations and guidance.

As noted in table D.2 there are a number of differences between the basis, methods and assumptions regarding the valuation of Own Funds used for solvency purposes and those used in the financial statements. The financial statements are not required to include the VIF or the RM and the associated deferred tax liability in relation to the unit-linked business. The ring-fenced amount for the Master Trust is an inadmissible asset under the Solvency II regulations.

There are no basic own fund items subject to transitional arrangements.

There are no ancillary Own Funds items.

There are currently no deductions from Own Funds.

There is no subordinate debt included in the Company's Own Funds.

There are no restrictions or ring-fenced funds, other than that relating to the Master Trust.

There is no loss absorbency mechanism in relation to Own Funds.

TableE.2:AssetsoverLiabilitiesReconciliation of Own Funds as per QRTS.02.01, S12.01 and S.23.01

Reconciliation of	31 Dec	31 Dec
Own Funds	2021	2020
	£'000	£'000
Total of Reserves and Retained Earnings from Financial Statements	62,292	59,388
Add VIF	4,885	3,862
Less: Master Trust ring-fenced fund	(1,275)	(1,155)
Less: Solvency II Deferred Taxation	(225)	(44)
Less: Risk Margin	(3,532)	(3,334)
Excess of Assets	62,145	58,717
over Liabilities		
(Solvency II		
Own Funds)		

As noted in D.2.6 allowance has been made for Master Trust ring-fenced account and the deferred taxation on the Technical Provisions.

There were no other significant changes to Own Funds over the reporting period.

E.1.5. Expected Developments in Own Funds

As at 31 December 2021 there are no plans to issue, repay or otherwise change the Company's Own Funds position. Under both the current solvency position and forwardlooking projection, FIL Life has sufficient capital to cover all identified risks.

Under the ORSA process, projections take into account the ways in which Own Funds may develop and change over time under stress tests and severe scenarios. The primary purpose of the ORSA is to ensure that the Company engages in the process of assessing all of the material risks inherent in its business and has determined its related capital needs.

The Board does not consider the reconciliation reserve (total Own Funds, less the issued and paid up ordinary share capital) to be significantly volatile. For the unit-linked policies the asset and liabilities are matched and all movements in values are for the benefit of the policyholders. In addition, the IASA with FPM ensures that fluctuation in operating costs are linked to the income generated by the Company.

On a statutory accounting basis, the Company made a profit for the year of £2.9m (six months to December 2020: £1.3m). These amounts have been retained in shareholders' funds. Total shareholders' funds are £62.3m (2020: £59.4m).

E.2. Solvency Capital Requirement and Minimum Capital Requirement

E.2.1. Solvency Capital Requirement

The SCR has been calculated in accordance with the methodology specified under the Standard Formula, which involves applying a series of prescribed stress tests.

Expenses are not stressed within the SCR calculation on the basis that the expense risk is largely eliminated by the terms of the IASA with FPM.

Table E.4: Solvency Capital Requirement as per QRT S.25.01

• • •			
SCR Module	31 Dec	31 Dec	
	2021	2020	
	£'000	£'000	
Counterparty Default Risk	8,048	8,827	
Market Risk	2,330	2,119	
Life Underwriting	1,460	1,120	
Risk			
Diversification	(2,389) (2,10)		
Benefit			
Total BSCR	9,449	9,956	
Operational Risk	16,034	14,294	
Loss absorbing	(224)	(44)	
capacity of deferred			
taxes			
Total SCR	25,259	24,206	

FIL Life applies a proportionate approach for the market risk stress by applying a single 49% stress on market values, based on the equity type 2 scenario before symmetrical adjustment. This approach avoids the need to obtain and process the full look-through data on the underlying assets. Research carried out indicates that this is a prudent approach to calculating the stress.

An assumption is made that FIL Life's expenses are fully variable i.e. directly proportional to AUA for the purposes of calculating the equity risk and lapse risk stresses. In practice there is a small component of fixed expenses that are unaffected by the level of AUA.

Allowance has been made within the SCR for the loss absorbing capacity of the deferred tax liability.

No other simplifications are used in the calculations.

E.2.1.1. Material Changes

The change in SCR reflects normal changes in business assets (premiums received less claims paid) and market movements where any gains and losses are matched to the unitlinked policyholders' assets and liabilities.

There are no undertaking-specific parameters for the SCR components. There are no regulatory capital add-ons applied.

E.2.2. Minimum Capital Requirement

The MCR is £11.4m (2020: £10.9m).

Table E.5: MCR as per QRT S.28.01

MCR Module	31 Dec 2021 £'000	31 Dec 2020 £'000
SCR	25,259	24,206
MCR Cap (45% of SCR)	11,366	10,893
MCR Floor (25% of SCR)	6,315	6,051
Combined MCR	11,366	10,893
Absolute Floor of MCR	3,126	3,338
MCR	11,366	10,893

The calculation of the MCR is purely formula based as dictated by the Solvency II requirements. It is subject to a floor of the higher between 25% of the SCR or \in 3.7m or equivalent and a cap of 45% of the SCR.

E.2.2.1. Material Changes

In practice, for FIL Life the applicable requirement from this formula is 45% of the SCR, such that the MCR has moved in line with the SCR in the period. This is expected to remain the case for the foreseeable future.

E.3. Use of the Duration-Based Equity Risk Sub-Module in the Calculation of the SCR

The Company does not use the durationbased equity sub-module. This section is not relevant for FIL Life.

E.4. Differences between the Standard Formula and any Internal Model used

The Board has taken the view that the Standard Formula is appropriate for the Company to use in assessing its Pillar 1 capital requirement and that it does not therefore, need to develop its own internal model. This section is not relevant for FIL Life.

E.5. Non-Compliance with the MCR and SCR

The Company monitors the compliance with the MCR and SCR on a regular basis. This monitoring consists of a daily calculation, which excludes the pre-2008 revaluation, on movements in cash and a recalculation of significant debtors' positions on a quarterly basis.

Table E.6: Ratio of Eligible Own Funds to SCR/MCR as per QRT S.23.01

Own Funds, SCR, MCR & Coverage Ratio	31 Dec 2021 £'m	31 Dec 2020 £'m
SCR	25.3	24.2
MCR	11.4	10.9
Eligible Own Funds	62.1	58.7
Ratio of Eligible Own Funds to SCR	246.0%	242.6%
Ratio of Eligible Own Funds to MCR	546.0%	539.1%

There have been no periods of noncompliance with either the MCR or SCR and there is no reasonable, foreseeable risk of non-compliance with the MCR or SCR in the future.

E.6. Any Other Information

E.6.1. Change to Financial Year End

In the year 2020, the Company's financial year end was changed from 30 June to 31 December. Accordingly, comparative figures in this report are as at 31 December 2021 and for the six months to 31 December 2020.

E.6.2. COVID-19 Impact on Capital Management

FIL Life's Own Funds continued to be managed during the COVID-19 crisis such that they have low liquidity and market risk. There were no strains on liquidity due to policyholder switching or surrenders. Daily monitoring of liquidity requirements proceeded as usual.

E.6.3. Ukraine Crisis Impact on Capital Management

FIL Life's Own Funds have no direct exposure to the Ukraine crisis as own funds are only invested to ensure they have low liquidity and market risk. There were no strains on liquidity due to policyholder switching or surrenders. Daily monitoring of liquidity requirements proceeded as usual.

The conclusion of the most recent ORSA as at 31 December 2020 was that the Company has sufficient existing Own Funds and should be able to maintain its Solvency Coverage ratio significantly above its Risk Appetite level of 122% under the majority of stressed scenarios. This assumption has been proven during the current COVID-19 emergency.

There is no other material information relevant to the capital management of the Company.

Appendix 1 - Directors' Statement

We certify that:

The Solvency and Financial Condition Report has been properly prepared in all material respects in accordance with the PRA rules and Solvency II regulations.

We are satisfied that:

- Throughout the financial year end 31 December 2021, the Company has complied in all material respects with the requirements of the PRA rules and Solvency II Regulations as applicable to the Company; and
- It is reasonable to believe, at the date of publication of the SFCR, that the Company has continued to comply, and will continue to comply in future.

Signed for and on behalf of the FIL Life Board of Directors on 29 March 2022.

Sm m

Duncan Robertson

S. Maher Director

D. Robertson Director

Appendix 2 - Auditors' Opinion



Report of the external independent auditors to the Directors of FIL Life Insurance Limited ('the Company') pursuant to Rule 4.1 (2) of the External Audit Part of the PRA Rulebook applicable to Solvency II firms

Report on the Audit of the relevant elements of the Solvency and Financial Condition Report

Opinion

We have audited the following documents prepared by the Company as at 31 December 2021:

- The 'Valuation for solvency purposes' and 'Capital Management' sections of the Solvency and Financial Condition Report of the Company as at 31 December 2021, ('the Narrative Disclosures subject to audit'); and
- Company templates S.02.01.02, S.12.01.02, S.23.01.01, S.25.01.21 and S.28.01.01 ('the Templates subject to audit').

The Narrative Disclosures subject to audit and the Templates subject to audit are collectively referred to as the 'relevant elements of the Solvency and Financial Condition Report'.

We are not required to audit, nor have we audited, and as a consequence do not express an opinion on the **Other Information** which comprises:

- The 'Summary', 'Business and performance', 'System of governance' and 'Risk profile' elements of the Solvency and Financial Condition Report;
- Company template S.05.01.02, and;
- The written acknowledgement by management of their responsibilities, including for the preparation of the Solvency and Financial Condition Report ('**the Responsibility Statement**').

In our opinion, the information subject to audit in the relevant elements of the Solvency and Financial Condition Report of the Company as at 31 December 2021 is prepared, in all material respects, in accordance with the financial reporting provisions of the PRA Rules and Solvency II regulations on which they are based.

Basis for opinion

We conducted our audit in accordance with International Standards on Auditing (UK) (ISAs (UK)) including ISA (UK) 800 and ISA (UK) 805, and applicable law. Our responsibilities under those standards are further described in the *Auditors' Responsibilities for the Audit of the relevant elements of the Solvency and Financial Condition Report* section of our report. We are independent of the Company in accordance with the ethical requirements that are relevant to our audit of the Solvency and Financial Condition Report in the UK, including the FRC's Ethical Standard as applied to public interest entities, and we have fulfilled our other ethical responsibilities in accordance with these requirements. We believe that the audit evidence we have obtained is sufficient and appropriate to provide a basis for our opinion.

Conclusions relating to going concern

Our evaluation of the Directors' assessment of the Company's ability to continue to adopt the going concern basis of accounting included:

- Performing a risk assessment to identify factors that could impact the going concern basis of accounting, including the impact of Covid-19;
- Obtaining and evaluating the Directors' Going Concern assessment, based on the Company's projected Solvency coverage and liquidity position driven from the Company's Own Risk and Solvency Assessment, and challenging the basis and any material assumptions using our knowledge of the Company's business; and
- Considered information obtained during the course of the audit and publicly available market information to identify evidence that would contradict management's assessment of going concern.

Based on the work we have performed, we have not identified any material uncertainties relating to events or conditions that, individually or collectively, may cast significant doubt on the Company's ability to continue as a going concern for a period of at least twelve months from the date on which the Solvency and Financial Condition Report is authorised for issue.

In auditing the Solvency and Financial Condition Report, we have concluded that the directors' use of the going concern basis of accounting in the preparation of the Solvency and Financial Condition Report is appropriate.

However, because not all future events or conditions can be predicted, this conclusion is not a guarantee as to the Company's ability to continue as a going concern.

Our responsibilities and the responsibilities of the Directors with respect to going concern are described in the relevant sections of this report.

Emphasis of Matter - Basis of Accounting

We draw attention to the 'Valuation for solvency purposes' and 'Capital Management' sections of the Solvency and Financial Condition Report, which describe the basis of accounting. The Solvency and Financial Condition Report is prepared in compliance with the financial reporting provisions of the PRA Rules and Solvency II regulations, and therefore in accordance with a special purpose financial reporting framework. The Solvency and Financial Condition Report is required to be published, and intended users include but are not limited to the Prudential Regulation Authority. As a result, the Solvency and Financial Condition Report may not be suitable for another purpose. Our opinion is not modified in respect of this matter.

Other Information

The Directors are responsible for the Other Information.

Our opinion on the relevant elements of the Solvency and Financial Condition Report does not cover the Other Information and we do not express an audit opinion or any form of assurance conclusion thereon.

In connection with our audit of the Solvency and Financial Condition Report, our responsibility is to read the Other Information and, in doing so, consider whether the Other Information is materially inconsistent with the relevant elements of the Solvency and Financial Condition Report, or our knowledge obtained in the audit, or otherwise appears to be materially misstated. If we identify such material inconsistencies or apparent material misstatements, we are required to determine whether there is a material misstatement in the relevant elements of the Solvency and Financial Condition Report or a material misstatement of the Other Information. If, based on the work we have performed, we conclude that there is a material misstatement of this Other Information, we are required to report that fact. We have nothing to report in this regard.

Responsibilities of Directors for the Solvency and Financial Condition Report

The Directors are responsible for the preparation of the Solvency and Financial Condition Report in accordance with the financial reporting provisions of the PRA rules and Solvency II regulations.

The Directors are also responsible for such internal control as they determine is necessary to enable the preparation of a Solvency and Financial Condition Report that is free from material misstatement, whether due to fraud or error.

Auditors' Responsibilities for the Audit of the relevant elements of the Solvency and Financial Condition Report

It is our responsibility to form an independent opinion as to whether the information subject to audit in the relevant elements of the Solvency and Financial Condition Report is prepared, in all material respects, in accordance with financial reporting provisions of the PRA Rules and Solvency II regulations on which they are based.

Our objectives are to obtain reasonable assurance about whether the relevant elements of the Solvency and Financial Condition Report are free from material misstatement, whether due to fraud or error, and to issue an auditors' report that includes our opinion. Reasonable assurance is a high level of assurance, but it is not a guarantee that an audit conducted in accordance with ISAs (UK) will always detect a material misstatement when it exists. Misstatements can arise from fraud or error and are considered material if, individually or in the aggregate, they could reasonably be expected to influence the decision making or the judgement of the users taken on the basis of the Solvency and Financial Condition Report.

Irregularities, including fraud, are instances of non-compliance with laws and regulations. We design procedures in line with our responsibilities, outlined above, to detect material misstatements in respect of irregularities, including fraud. The extent to which our procedures are capable of detecting irregularities, including fraud, is detailed below.

Based on our understanding of the Company/industry, we identified that the principal risks of non-compliance with laws and regulations related to breaches of UK regulatory principles, such as those governed by the Prudential Regulation Authority and the Financial Conduct Authority, and we considered the extent to which non-compliance might have a material effect on the Solvency and Financial Condition Report. We also considered those laws and regulations that have a direct impact on the Solvency and Financial Condition Report such as the PRA rules and Solvency II regulations. We evaluated management's incentives and opportunities for fraudulent manipulation of the Solvency and Financial Condition Report (including the risk of override of controls), and determined that the principal risks were related to management bias in accounting estimates and judgemental areas. Audit procedures performed included:

- Discussions with the Board, internal audit and senior management involved in Risk and Compliance functions and the company's legal function, including consideration of known or suspected instances of non-compliance with laws and regulation and fraud;
- Reading key correspondence with the Prudential Regulation Authority and Financial Conduct Authority in relation to compliance with laws and regulations;
- Reviewing relevant meeting minutes including those of the Audit Committee, and Board of Directors;
- Identifying and testing journal entries based on risk criteria; and
- Designing audit procedures to incorporate unpredictability around the nature, timing or extent of our testing.

There are inherent limitations in the audit procedures described above. We are less likely to become aware of instances of non-compliance with laws and regulations that are not closely related to events and transactions reflected in the Solvency and Financial Condition Report. Also, the risk of not detecting a material misstatement due to fraud is higher than the risk of not detecting one resulting from error, as fraud may involve deliberate concealment by, for example, forgery or intentional misrepresentations, or through collusion.

A further description of our responsibilities for the audit is located on the Financial Reporting Council's website at: www.frc.org.uk/auditorsresponsibilities. This description forms part of our auditors' report.

Use of this report

This report, including the opinion, has been prepared for the Board of Directors of the Company in accordance with External Audit rule 2.1 of the Solvency II firms Sector of the PRA Rulebook and for no other purpose. We do

not, in providing this report, accept or assume responsibility for any other purpose or to any other party save where expressly agreed by our prior consent in writing.

Report on Other Legal and Regulatory Requirements

In accordance with Rule 4.1 (3) of the External Audit Part of the PRA Rulebook for Solvency II firms we are also required to consider whether the Other Information is materially inconsistent with our knowledge obtained in the audit of the Company's statutory financial statements. If, based on the work we have performed, we conclude that there is a material misstatement of this other information, we are required to report that fact. We have nothing to report in this regard.

PricewaterhouseCoopers LLP

Chartered Accountants

London

31 March 2022

Appendix 3 - Quantitative Reporting Templates (all figures in £000)

S.02.01.02: Balance Sheet

	Solvency II value
Assets	C0010
Intangible assets	0
Deferred tax assets	256
Pension benefit surplus	0
Property, plant & equipment held for own use	0
Investments (other than assets held for index-linked and unit-linked contracts)	110,213
Property (other than for own use)	0
Holdings in related undertakings, including participations	0
Equities	0
Equities - listed	0
Equities - unlisted	0
Bonds	0
Government Bonds	0
Corporate Bonds	0
Structured notes	0
Collateralised securities	0
Collective Investments Undertakings	110,213
Derivatives	0
Deposits other than cash equivalents	0
Other investments	0
Assets held for index-linked and unit-linked contracts	24,767,207
Loans and mortgages	0
Loans on policies	0
Loans and mortgages to individuals	0
Other loans and mortgages	0
Reinsurance recoverables from:	17,356,560
Non-life and health similar to non-life	0
Non-life excluding health	0
Health similar to non-life	0
Life and health similar to life, excluding health and index-linked and unit-linked	6,848
Health similar to life	0
Life excluding health and index-linked and unit-linked	6,848
Life index-linked and unit-linked	17,349,712
Deposits to cedants	0
Insurance and intermediaries receivables	0
Reinsurance receivables	0
Receivables (trade, not insurance)	2,024
Own shares (held directly)	0
Amounts due in respect of own fund items or initial fund called up but not yet paid in	0
Cash and cash equivalents	20,416
Any other assets, not elsewhere shown	8,348
Total assets	42,265,024
	,,,
Linkiliting	Solvency II value
Liabilities	C0010

Technical provisions – non-life
Technical provisions – non-life (excluding health)
TP calculated as a whole
Best Estimate
Risk margin
Technical provisions - health (similar to non-life)
TP calculated as a whole
Best Estimate
Risk margin
Technical provisions - life (excluding index-linked and unit-linked)
Technical provisions - health (similar to life)
TP calculated as a whole

1 1 -
Solvency II value
C0010
0
0
0
0
0
0
0
0
0
7,042
0
0

Best Estimate
Risk margin
Technical provisions – life (excluding health and index-linked and unit-linked)
TP calculated as a whole
Best Estimate
Risk margin
Technical provisions – index-linked and unit-linked
TP calculated as a whole
Best Estimate
Risk margin
Contingent liabilities
Provisions other than technical provisions
Pension benefit obligations
Deposits from reinsurers
Deferred tax liabilities
Derivatives
Debts owed to credit institutions
Financial liabilities other than debts owed to credit institutions
Insurance & intermediaries payables
Reinsurance payables
Payables (trade, not insurance)
Subordinated liabilities
Subordinated liabilities not in Basic Own Funds
Subordinated liabilities in Basic Own Funds
Any other liabilities, not elsewhere shown
Total liabilities
Excess of assets over liabilities

0
0
7,042
0
0 6,894
148
42,115,674
42,113,146
42,115,674 42,113,146 -1,085
3,614 0 0 0 171 0 0 19,287 0 60,705 0 0 0 0 0 0 0 0 0 0 0 0 0
0
0
0
0
171
0
0
0
19,287
0
60,705
0
0
0
0
42,202,879
62,145

			l	Line of Business for: I	ife insurance	obligations		Life reinsuran	ce obligations	
		Health insurance	Insurance with profit participation	Index-linked and unit-linked insurance	Other life insurance	Annuities stemming from non-life insurance contracts and relating to health insurance obligations	Annuities stemming from non-life insurance contracts and relating to insurance obligations other than health insurance obligations	Health reinsurance	Life reinsurance	Total
		C0210	C0220	C0230	C0240	C0250	C0260	C0270	C0280	C0300
Premiums written		·					1			
Gross	R1410	0	0	3,571,002	0	0	0	0	0	3,571,002
Reinsurers' share	R1420	0	0	1,278,326	0	0	0	0	0	1,278,326
Net	R1500	0	0	2,292,675	0	0	0	0	0	2,292,675
Premiums earned										
Gross	R1510	0	0	3,571,002	0	0	0	0	0	3,571,002
Reinsurers' share	R1520	0	0	1,278,326	0	0	0	0	0	1,278,326
Net	R1600	0	0	2,292,675	0	0	0	0	0	2,292,675
Claims incurred										
Gross	R1610	0	0	3,417,229	315	0	0	0	0	3,417,543
Reinsurers' share	R1620	0	0	645,005	315	0	0	0	0	645,320
Net	R1700	0	0	2,772,224	0	0	0	0	0	2,772,224
Changes in other technical provisions		-				-				
Gross	R1710	0	0	5,445,325	-371	0	0	0	0	5,444,954
Reinsurers' share	R1720	0	0	2,769,820	-315	0	0	0	0	2,769,506
Net	R1800	0	0	2,675,504	-56	0	0	0	0	2,675,448
Expenses incurred	R1900	0	0	52,663	0	0	0	0	0	52,663
Other expenses	R2500									0
Total expenses	R2600									52,663

S.05.01.02 - Premiums, Claims and Expenses by Line of Business

S.05.02.02 - Premiums, Claims and Expenses by Country

Return S.05.02.01 has not been included because all business in the UK

S.12.01.02 - Life and Health SLT Technical Provisions

			Index-linked and	unit-linked insu	rance		Other life insu	rance	Annuities stemming from		
		Insurance with profit participation		Contracts without options and guarantees	Contracts with options or guarantees		Contracts without options and guarantees	Contracts with options or guarantees	non-life insurance contracts and relating to insurance obligation other than health insurance obligations	Accepted reinsurance	Total (Life other than health insurance, including Unit-Linked)
		C0020	C0030	C0040	C0050	C0060	C0070	C0080	C0090	C0100	C0150
Technical provisions	R0010	0	42,113,146				0				42,113,146
calculated as a whole	D0000	-	47.045.000		1	~		1	<u>^</u>	0	47.045.000
Total Recoverables from reinsurance/SPV and Finite Re after the adjustment for expected losses due to counterparty default associated to TP as a whole	R0020	0	17,345,938			0			0	0	17,345,938
Technical provisions calculated as a sum of BE and RM											
Best Estimate										-	
Gross Best Estimate	R0030	0		0	-1,085		0	6,894	0	0	5,809
Total Recoverables from reinsurance/SPV and		0		0	3,773		0	6,848	0	0	10,621
Finite Re after the adjustment for expected losses due to counterparty default	R0040										
Best estimate minus		0		0	-4,858		0	45	0	0	-4,813
recoverables from reinsurance/SPV and Finite Re - total	R0090										
Risk Margin	R0100	0	3,614				148	1			3,762
Amount of the transitional on Technical Provisions									·		
Technical Provisions calculated as a whole	R0110	0	0				0				0
Best estimate	R0120	0		0	0		0	0	0	0	0
Risk margin	R0130	0	0				0	•			0
Technical provisions -	R0200	0	42,115,674				7,042				0

S.23.01.01 - Own Funds

Total	Tier 1 - unrestricted	Tier 1 - restricted	Tier 2	Tier 3
C0010	C0020	C0030	C0040	C0050

0

0

0

0

0

0

0

0

0

0

0

0

0

0

0

0

0

0

85

12.000

50.059

0

0

0

0

R0010

R0030

R0040

R0050

R0070

R0090

R0110

R0130

R0140

R0160

R0180 0

12,000

0

0

0

0

0

0

0

85

50.059

Basic own funds before deduction for participations in other financial sector as foreseen in article 68 of **Delegated Regulation 2015/35**

Ordinary share capital (gross of own shares)

Share premium account related to ordinary share capital

Initial funds, members' contributions or the equivalent basic own - fund item for mutual and mutual-type undertakings

Subordinated mutual member accounts

Surplus funds

Preference shares

Share premium account related to preference shares

Reconciliation reserve

Subordinated liabilities

An amount equal to the value of net deferred tax assets

Other own fund items approved by the supervisory authority as basic own funds not specified above

Own funds from the financial statements that should not be represented by the reconciliation reserve and do not meet the criteria to be classified as Solvency II own funds

Own funds from the financial statements that should not be represented by the reconciliation reserve and do not meet the criteria to be classified as Solvency II own funds

Deductions

Deductions for participations in financial and credit institutions Total basic own funds after deductions

Ancillary own funds

Unpaid and uncalled ordinary share capital callable on demand

Unpaid and uncalled initial funds, members' contributions or the equivalent basic own fund item for mutual and mutual - type undertakings, callable on demand

Unpaid and uncalled preference shares callable on demand

A legally binding commitment to subscribe and pay for subordinated liabilities on demand

Letters of credit and guarantees under Article 96(2) of the Directive 2009/138/EC

Letters of credit and guarantees other than under Article 96(2) of the Directive 2009/138/EC

Supplementary members calls under first subparagraph of Article 96(3) of the Directive 2009/138/EC Supplementary members calls - other than under first subparagraph of Article 96(3) of the Directive 2009/138/EC

Other ancillary own funds

Total ancillary own funds

R0220	0		
NULLU	0		

R0230	0	0	0	0	0
R0290	62,145	62,059	0	0	85

R0300	0		0	
R0310	0		0	
R0320	0		0	0
R0330	0		0	0
R0340	0		0	
R0350	0		0	0
R0360	0		0	
R0370	0		0	0
R0390	0		0	0
R0400	0		0	0

R0220	0		

Available and eligible own funds

Total available own funds to meet the SCR Total available own funds to meet the MCR Total eligible own funds to meet the SCR Total eligible own funds to meet the MCR SCR MCR Ratio of Eligible own funds to SCR Ratio of Eligible own funds to MCR Reconciliation reserve Excess of assets over liabilities Own shares (held directly and indirectly) Foreseeable dividends, distributions and charges Other basic own fund items

Adjustment for restricted own fund items in respect of matching adjustment portfolios and ring fenced funds **Reconciliation reserve**

Expected profits

Expected profits included in future premiums (EPIFP) - Life business Expected profits included in future premiums (EPIFP) - Non- life business Total Expected profits included in future premiums (EPIFP)

R0500	62,145	62,059	0	0	85
R0510	62,059	62,059	0	0	
R0540	62,145	62,059	0	0	85
R0550	62,059	62,059	0	0	
R0580	25,259				
R0600	11,366				
R0620	2.4603				
R0640	5.4599				
	C0060				
R0700	62,145				
R0710	0				
R0720	0				
R0730	12,085				
R0740	0				
R0760	50,059				

R0770	0		
R0780	0		
R0790	0		

S25.01.21 - Solvency Capital Requirement for Undertakings on Standard Formula

Market risk

Counterparty default risk Life underwriting risk Health underwriting risk Non-life underwriting risk Diversification Intangible asset risk **Basic Solvency Capital Requirement**

Calculation of Solvency Capital Requirement

Operational risk Loss-absorbing capacity of technical provisions

Loss-absorbing capacity of deferred taxes

Capital requirement for business operated in accordance with Art. 4 of Directive 2003/41/EC

Solvency capital requirement excluding capital add-on

Capital add-on already set

Solvency capital requirement

Other information on SCR

Capital requirement for duration-based equity risk sub-module Total amount of Notional Solvency Capital Requirement for remaining part Total amount of Notional Solvency Capital Requirements for ring fenced funds Total amount of Notional Solvency Capital Requirement for matching adjustment portfolios Diversification effects due to RFF nSCR aggregation for article 304

Approach to tax rate

Approach based on average tax rate

Calculation of loss absorbing capacity of deferred taxes


DTA

DTA carry forward DTA due to deductible temporary differences DTL LAC DT LAC DT justified by reversion of deferred tax liabilities LAC DT justified by reference to probable future taxable economic profit LAC DT justified by carry back, current year LAC DT justified by carry back, future years Maximum LAC DT

	Gross solvency capital requirement	USP	Simplifications
	C0110	C0090	C0120
R0010	2,331		
R0020	8,048		
R0030	1,460		
R0040	0		
R0050	0		
R0060	-2,389		
R0070	0		
R0100	9,449		

	C0100
R0130	16,034
R0140	0
R0150	-225
R0160	0
R0200	25,259
R0210	0
R0220	25,259

R0400	0
R0410	0
R0420	0
R0430	0
R0440	0



LAC DT

	C0130
R0600	
R0610	
R0620	
R0630	
R0640	-225
R0650	0
R0660	-225
R0670	0
R0680	0
R0690	-225

S28.01.01 - Minimum Capital Requirement - Only Life or Non-Life Insurance or Reinsurance Activity

Linear formula component for life insurance and reinsurance obligations

MCRL Result

Obligations with profit participation - guaranteed benefits Obligations with profit participation - future discretionary benefits Index-linked and unit-linked insurance obligations Other life (re)insurance and health (re)insurance obligations Total capital at risk for all life (re)insurance obligations

Overall MCR calculation

Linear MCR SCR MCR cap MCR floor Combined MCR Absolute floor of the MCR

Minimum Capital Requirement

R0200 173,341

C0040

	Net (of reinsurance/SPV)	Net (of reinsurance/SPV)
	best estimate and TP	total capital at risk
	calculated as a whole	
	C0050	C0060
R0210	0	
R0220	0	
R0230	24,762,349	
R0240	45	
R0250		4,885

		C0070
R0300	173,341	
R0310	25,259	
R0320	11,366	
R0330	6,315	
R0340	11,366	
R0350	3,126	

C0070 R0400 11,366

Appendix 4 - Glossary of Abbreviations

Term	Meaning	
AMC	Annual Management Charge	
AUA	Assets under Administration	
BEL	Best Estimate Liabilities	
BMA	Bermuda Monetary Authority	
The Board	The Life Insurance Limited Board of Directors	
CDO	Cyber Defense Operations	
CEO	Chief Executive Officer	
The Company	FIL Life Insurance Limited	
DC	Defined Contribution	
Delegated Acts	Delegated Regulation (EU) 2015/35	
EIOPA	European Insurance and Occupational Pensions Authority	
ERM	Enterprise Risk Management	
ESG	Environmental, Social and Governance	
EU	European Union	
FASL	Financial Administration Services Limited	
FCA	Financial Conduct Authority	
FFML	FIL Fund Management Limited	
FHL	FIL Holdings (UK) Ltd and its subsidiaries	
FIL Group	The international group of companies with FIL Ltd as the ultimate parent company	
FIL Life	FIL Life Insurance Limited	
FIL Ltd	FIL Limited - the parent company of FIL Life	
FIML	FIL Investment Management Limited	
FISL	FIL Investment Services (UK) Limited	
FPM	FIL Pensions Management	
FRS	FIL Retirement Services Limited	
GBP	Pounds Sterling	
IASA	Insurance Agency & Services Agreement	
ICAAP	Internal Capital Adequacy Assessment Process	
IGC	Independent Governance Committee	
ILF	Fidelity Institutional Liquidity Fund plc	
KRI	Key Risk Indicator	
LPI	Limited Price Index	
MCR	Minimum Capital Requirement	
MLRO	Money Laundering Reporting Officer	
OEIC		
ORSA	Open-ended Investment Company Own Risk & Solvency Assessment	
PR	Prescribed Responsibility	
PRA	Prudential Regulation Authority	
QRT	Quantitative Reporting Template	
RCSA	Risk and Control Self-Assessment	
RM	Risk Margin	
RPI	Retail Price Index	
S32	Section 32 Policies	
SCR	Solvency Capital Requirement	

Term	Meaning
SFCR	Solvency & Financial Condition Report
SLA	Service Level Agreement
SMCR	Senior Managers and Certification Regime
SMF	Senior Management Function
SoR	Statement of Responsibility
Solvency II Regulations/	Together, the Delegated Acts, Solvency II Directive and PRA Rulebook:
Solvency II	Solvency II Reporting Instrument 2015
TCFD	Task Force on Climate-Related Financial Disclosures
TPR	The Pensions Regulator
UK	United Kingdom
UK GAAP	Generally Accepted Accounting Practice in the UK
VIF	Value of in Force Business
WIIOG	Workplace Investing Investment Oversight Group